# YEAR 7 WORKING FROM HOME #5

We understand it is different and difficult to work at home however, it is important that you try your best to keep on top of your studies. You should be aiming for around <u>3 hours work each day</u>. Any issues, please email your personal tutor or subject teacher.

If you need any help and support, please contact your Year Manager Mr Hall <a href="mail@madeleyacademy.com">rhall@madeleyacademy.com</a>

## **2 Excellent Resources to help you:**

BBC BITESIZE DAILY LESSONS	OAK ACADEMY ONLINE LESSONS
BBC Bitesize is broadcasting daily lessons	The National Oak Academy has lessons and
and these would be really useful to take	resources for each Year Group on specific
part in. Daily lessons and podcasts for all	subjects:
ages on lots of subjects. These are also on	
BBC iplayer and available on the red button	https://www.thenational.academy/online-
on your TV.	classroom/subjects/#subjects
Week 13/14 = Shakespeare Fortnight	
Week 14 = Science and Creative Week	
https://www.bbc.co.uk/bitesize/dailylessons	
BBC Bitesize Daily Lesson Schedule available	
here:	
https://www.bbc.co.uk/bitesize/articles/znb	
nscw?dm_i=3YNL,14FJQ,2M6RHG,3Y9FW,1	

### **Fun Activities / Resources:**

https://stories.audible.com/start-listen	Free stories to listen to – all ages
https://www.bighistoryproject.com/home	Interesting activities on Science, History and
	Geography
https://blockly.games/	Free computer programming
https://www.bbc.co.uk/cbbc/joinin/about-	Earn a Blue Peter Badge
<u>blue-peter-badges</u>	
https://achemicalorthodoxy.wordpress.co	Free Chemistry and Physics resources
m/2019/03/13/all-the-slop-you-need/	
https://www.crestawards.org/	Science awards you can complete at home
https://www.futurelearn.com/	Access to lots of new courses – learn new skills

The links below will enable you to complete work at home which is in line with what you would normally be studying. Each of the links in the tables contain a lot of resources including notes, tasks and quizzes. Summer recap work is also available at the end.

Students should work in their exercise books and stick in any relevant print outs. Any problems – any issues, contact the staff or Mr Hall via email. There is a video message from Mr Hall going on the website from 6 July.

# Year 7 Week 13 29 June 2020

DNLINE LESSONS  https://www.bbc.co.uk/bitesize/dailylessons https://www.thenational.academy/online-classroom/subjects/#subjects  Science  Skeleton and the effects of drugs Watch this lesson on the Skeleton completing any activities as you go through; https://classroom.thenational.academy/lessons/the-skeleton Complete this worksheet; https://drive.google.com/file/d/1GgKBxty5- DE7uWCwQPU1IEMJePlildv/view?usp=sharing  Now watch this lesson on The effects of Drugs; https://classroom.thenational.academy/lessons/the-effects-of-drugs Complete these two activities, the answers to the true or false quiz is on page two of the document, have a go first before looking at the answers; https://drive.google.com/file/d/1HFmWOrgOfenPsPUL867W7dINMEPx8LI9/viewp=sharing  https://drive.google.com/file/d/1yIOHLEPv3QZV9WhfXzF8YQz-ih-ZHL84/view?usp=sharing  Maths  Students have been set specific lessons to complete based on the topics they we have been covering in the academy. Students should log in to mathswatch.co.ulusing their personal login details, which they have all been given out, to access to work they have been set each week. Staff can monitor their progress on this. An issues with personal login details please contact Miss Kelly (Head of Mathematic Email; nkelly@madeleyacademy.com  Visit the BBC Bitesize information on writing to describe: https://www.bbc.co.uk/bitesize/guides/zpp4kqt/revision/1  Make notes and then create a leaflet/guide/poster aimed at advising year 7 students about how to write descriptively. It should be eye-catching, detailed ar contain the following subheadings (you can include others too): What is descriptively? / What techniques and methods should I us when writing descriptively? / The five senses / How can I structure my descriptive writing?  Google 'winter scene' and pick one of the images to base a descriptive paragrap	
Science  Skeleton and the effects of drugs  Watch this lesson on the Skeleton completing any activities as you go through;  https://classroom.thenational.academy/lessons/the-skeleton  Complete this worksheet;  https://drive.google.com/file/d/1GgkBxty5- DE7uWCwQPIJ1EMJePjli4v/view?usp=sharing  Now watch this lesson on The effects of Drugs;  https://classroom.thenational.academy/lessons/the-effects-of-drugs  Complete these two activities, the answers to the true or false quiz is on page to of the document, have a go first before looking at the answers;  https://drive.google.com/file/d/1HFmWOrgOfenPsPUL867W7dINMEPx8LI9/viev  p=sharing  https://drive.google.com/file/d/1yIOHLEPv3QZV9WhfXzF8YQz-ih- ZHL84/view?usp=sharing  Maths  Students have been set specific lessons to complete based on the topics they we have been covering in the academy. Students should log in to mathswatch.co.uk using their personal login details, which they have all been given out, to access to work they have been set each week. Staff can monitor their progress on this. An issues with personal login details please contact Miss Kelly (Head of Mathematic Email; nkelly@madeleyacademy.com  English  Visit the BBC Bitesize information on writing to describe: https://www.bbc.co.uk/bitesize/guides/zpp4kqt/revision/1  Make notes and then create a leaflet/guide/poster aimed at advising year 7 students about how to write descriptively. It should be eye-catching, detailed ar contain the following subheadings (you can include others too): What is descriptively writing? / What is narrative writing? / What techniques and methods should I us when writing descriptively? / The five senses / How can I structure my descriptive writing?  Google 'winter scene' and pick one of the images to base a descriptive paragrap	
Watch this lesson on the Skeleton completing any activities as you go through; <a href="https://classroom.thenational.academy/lessons/the-skeleton">https://classroom.thenational.academy/lessons/the-skeleton</a> Complete this worksheet; <a href="https://drive.google.com/file/d/1GgKBxty5-DE7uWCwQPIJIEMJePjil4v/view?usp=sharing">https://drive.google.com/file/d/1GgKBxty5-DE7uWCwQPIJIEMJePjil4v/view?usp=sharing</a> Now watch this lesson on The effects of Drugs; <a href="https://classroom.thenational.academy/lessons/the-effects-of-drugs">https://classroom.thenational.academy/lessons/the-effects-of-drugs</a> Complete these two activities, the answers to the true or false quiz is on page two files document, have a go first before looking at the answers; <a href="https://drive.google.com/file/d/1HFmWOrgOfenPsPUL867W7dINMEPx8L19/viewp=sharing">https://drive.google.com/file/d/1HFmWOrgOfenPsPUL867W7dINMEPx8L19/viewp=sharing</a> <a href="https://drive.google.com/file/d/1ylOHLEPv3QZV9WhfXzF8YQz-ih-ZHL84/view?usp=sharing">https://drive.google.com/file/d/1ylOHLEPv3QZV9WhfXzF8YQz-ih-ZHL84/view?usp=sharing</a> Maths  Students have been set specific lessons to complete based on the topics they we have been covering in the academy. Students should log in to mathswatch.co.ulusing their personal login details, which they have all been given out, to access the work they have been set each week. Staff can monitor their progress on this. An issues with personal login details, please contact Miss Kelly (Head of Mathematic Email; <a href="https://www.bec.co.uk/bitesize/guides/zpp4kqt/revision/1">https://www.bec.co.uk/bitesize/guides/zpp4kqt/revision/1</a> Make notes and then create a leaflet/guide/poster aimed at advising year 7 students about how to write descriptively. It should be eye-catching, detailed ar contain the following subheadings (you can include others too): <a href="https://www.bbc.co.uk/bitesize/guides/zpp4kqt/revision/1">https://www.bbc.co.uk/bitesize/guides/zpp4kqt/revision/1</a> Make notes and then create a leafl	
Watch this lesson on the Skeleton completing any activities as you go through; <a href="https://classroom.thenational.academy/lessons/the-skeleton">https://classroom.thenational.academy/lessons/the-skeleton</a> Complete this worksheet; <a href="https://drive.google.com/file/d/1GgKBxty5-DE7uWCwQPIJIEMJePjil4v/view?usp=sharing">https://drive.google.com/file/d/1GgKBxty5-DE7uWCwQPIJIEMJePjil4v/view?usp=sharing</a> Now watch this lesson on The effects of Drugs; <a href="https://classroom.thenational.academy/lessons/the-effects-of-drugs">https://classroom.thenational.academy/lessons/the-effects-of-drugs</a> Complete these two activities, the answers to the true or false quiz is on page two files document, have a go first before looking at the answers; <a href="https://drive.google.com/file/d/1HFmWOrgOfenPsPUL867W7dINMEPx8L19/viewp=sharing">https://drive.google.com/file/d/1HFmWOrgOfenPsPUL867W7dINMEPx8L19/viewp=sharing</a> <a href="https://drive.google.com/file/d/1ylOHLEPv3QZV9WhfXzF8YQz-ih-ZHL84/view?usp=sharing">https://drive.google.com/file/d/1ylOHLEPv3QZV9WhfXzF8YQz-ih-ZHL84/view?usp=sharing</a> Maths  Students have been set specific lessons to complete based on the topics they we have been covering in the academy. Students should log in to mathswatch.co.ulusing their personal login details, which they have all been given out, to access the work they have been set each week. Staff can monitor their progress on this. An issues with personal login details, please contact Miss Kelly (Head of Mathematic Email; <a href="https://www.bec.co.uk/bitesize/guides/zpp4kqt/revision/1">https://www.bec.co.uk/bitesize/guides/zpp4kqt/revision/1</a> Make notes and then create a leaflet/guide/poster aimed at advising year 7 students about how to write descriptively. It should be eye-catching, detailed ar contain the following subheadings (you can include others too): <a href="https://www.bbc.co.uk/bitesize/guides/zpp4kqt/revision/1">https://www.bbc.co.uk/bitesize/guides/zpp4kqt/revision/1</a> Make notes and then create a leafl	
https://classroom.thenational.academy/lessons/the-skeleton Complete this worksheet; https://drive.google.com/file/d/1GKBxty5- DE7uWCwQPIJ1EMJePjilav/view?usp=sharing  Now watch this lesson on The effects of Drugs; https://classroom.thenational.academy/lessons/the-effects-of-drugs Complete these two activities, the answers to the true or false quiz is on page two of the document, have a go first before looking at the answers; https://drive.google.com/file/d/1HFmWOrgOfenPsPUL867W7dINMEPx8LI9/viewp=sharing  https://drive.google.com/file/d/1yIOHLEPv3QZV9WhfXzF8YQz-ih-ZHL84/view?usp=sharing  Maths  Students have been set specific lessons to complete based on the topics they we have been covering in the academy. Students should log in to mathswatch.co.ul using their personal login details, which they have all been given out, to access twork they have been set each week. Staff can monitor their progress on this. An issues with personal login details please contact Miss Kelly (Head of Mathematic Email; nkelly@madeleyacademy.com  Visit the BBC Bitesize information on writing to describe: https://www.bbc.co.uk/bitesize/guides/zpp4kqt/revision/1  Make notes and then create a leaflet/guide/poster aimed at advising year 7 students about how to write descriptively. It should be eye-catching, detailed an contain the following subheadings (you can include others too): What is descriptive writing? / What is narrative writing? / What techniques and methods should I us when writing descriptively? / The five senses / How can I structure my descriptive writing?  Google 'winter scene' and pick one of the images to base a descriptive paragrap	
Complete this worksheet;  https://drive.google.com/file/d/1GgKBxty5- DE7uWCwQPIJ1EMJePjli4v/view?usp=sharing  Now watch this lesson on The effects of Drugs;  https://classroom.thenational.academy/lessons/the-effects-of-drugs Complete these two activities, the answers to the true or false quiz is on page two of the document, have a go first before looking at the answers;  https://drive.google.com/file/d/1HFmWOrgOfenPsPUL867W7dINMEPx8LI9/viewp=sharing  https://drive.google.com/file/d/1yIOHLEPv3QZV9WhfXzF8YQz-ih-ZHL84/view?usp=sharing  Maths  Students have been set specific lessons to complete based on the topics they we have been covering in the academy. Students should log in to mathswatch.co.ulusing their personal login details, which they have all been given out, to access twork they have been set each week. Staff can monitor their progress on this. An issues with personal login details please contact Miss Kelly (Head of Mathematic Email; nkelly@madeleyacademy.com  English  Visit the BBC Bitesize information on writing to describe: https://www.bbc.co.uk/bitesize/guides/zpp4kqt/revision/1  Make notes and then create a leaflet/guide/poster aimed at advising year 7 students about how to write descriptively. It should be eye-catching, detailed ar contain the following subheadings (you can include others too): What is descript writing? / What is narrative writing? / What techniques and methods should I us when writing descriptively? / The five senses / How can I structure my descriptive writing?  Google 'winter scene' and pick one of the images to base a descriptive paragrap	
https://drive.google.com/file/d/1GgKBxty5- DE7uWCwQPIJ1EMJePjli4v/view?usp=sharing  Now watch this lesson on The effects of Drugs; https://classroom.thenational.academy/lessons/the-effects-of-drugs Complete these two activities, the answers to the true or false quiz is on page two for the document, have a go first before looking at the answers; https://drive.google.com/file/d/1HFmWOrgOfenPsPUL867W7dINMEPx8LI9/viewp=sharing  https://drive.google.com/file/d/1ylOHLEPv3QZV9WhfXzF8YQz-ih-ZHL84/view?usp=sharing  Maths  Students have been set specific lessons to complete based on the topics they we have been covering in the academy. Students should log in to mathswatch.co.uk using their personal login details, which they have all been given out, to access twork they have been set each week. Staff can monitor their progress on this. An issues with personal login details please contact Miss Kelly (Head of Mathematic Email; nkelly@madeleyacademy.com  Visit the BBC Bitesize information on writing to describe: https://www.bbc.co.uk/bitesize/guides/zpp4kqt/revision/1  Make notes and then create a leaflet/guide/poster aimed at advising year 7 students about how to write descriptively. It should be eye-catching, detailed ar contain the following subheadings (you can include others too): What is descript writing? / What is narrative writing? / What techniques and methods should I us when writing descriptively? / The five senses / How can I structure my descriptive writing?  Google 'winter scene' and pick one of the images to base a descriptive paragrap	
Now watch this lesson on The effects of Drugs; https://classroom.thenational.academy/lessons/the-effects-of-drugs Complete these two activities, the answers to the true or false quiz is on page to of the document, have a go first before looking at the answers; https://drive.google.com/file/d/1HFmWOrgOfenPsPUL867W7dINMEPx8LI9/view_p=sharing  https://drive.google.com/file/d/1yIOHLEPv3QZV9WhfXzF8YQz-ih-ZHL84/view?usp=sharing  Maths  Students have been set specific lessons to complete based on the topics they we have been covering in the academy. Students should log in to mathswatch.co.ul using their personal login details, which they have all been given out, to access to work they have been set each week. Staff can monitor their progress on this. An issues with personal login details please contact Miss Kelly (Head of Mathematic Email; nkelly@madeleyacademy.com  Visit the BBC Bitesize information on writing to describe: https://www.bbc.co.uk/bitesize/guides/zpp4kqt/revision/1  Make notes and then create a leaflet/guide/poster aimed at advising year 7 students about how to write descriptively. It should be eye-catching, detailed an contain the following subheadings (you can include others too): What is descript writing? / What is narrative writing? / What techniques and methods should I us when writing descriptively? / The five senses / How can I structure my descriptive writing?  Google 'winter scene' and pick one of the images to base a descriptive paragrap	
Now watch this lesson on The effects of Drugs;  https://classroom.thenational.academy/lessons/the-effects-of-drugs Complete these two activities, the answers to the true or false quiz is on page two of the document, have a go first before looking at the answers; https://drive.google.com/file/d/1HFmWOrgOfenPsPUL867W7dINMEPx8LI9/viewp=sharing  https://drive.google.com/file/d/1yIOHLEPv3QZV9WhfXzF8YQz-ih-ZHL84/view?usp=sharing  Maths  Students have been set specific lessons to complete based on the topics they we have been covering in the academy. Students should log in to mathswatch.co.uklusing their personal login details, which they have all been given out, to access twork they have been set each week. Staff can monitor their progress on this. An issues with personal login details please contact Miss Kelly (Head of Mathematic Email; nkelly@madeleyacademy.com  English  Visit the BBC Bitesize information on writing to describe: https://www.bbc.co.uk/bitesize/guides/zpp4kqt/revision/1  Make notes and then create a leaflet/guide/poster aimed at advising year 7 students about how to write descriptively. It should be eye-catching, detailed ar contain the following subheadings (you can include others too): What is descriptive writing? / What is narrative writing? / What techniques and methods should I us when writing descriptively? / The five senses / How can I structure my descriptive writing?  Google 'winter scene' and pick one of the images to base a descriptive paragrap	
https://classroom.thenational.academy/lessons/the-effects-of-drugs Complete these two activities, the answers to the true or false quiz is on page to of the document, have a go first before looking at the answers; https://drive.google.com/file/d/1HFmWOrg0fenPsPUL867W7dINMEPx8LI9/viewp=sharing  https://drive.google.com/file/d/1ylOHLEPv3QZV9WhfXzF8YQz-ih-ZHL84/view?usp=sharing  Maths  Students have been set specific lessons to complete based on the topics they we have been covering in the academy. Students should log in to mathswatch.co.uk using their personal login details, which they have all been given out, to access the work they have been set each week. Staff can monitor their progress on this. An issues with personal login details please contact Miss Kelly (Head of Mathematic Email; nkelly@madeleyacademy.com  English  Visit the BBC Bitesize information on writing to describe: https://www.bbc.co.uk/bitesize/guides/zpp4kqt/revision/1  Make notes and then create a leaflet/guide/poster aimed at advising year 7 students about how to write descriptively. It should be eye-catching, detailed an contain the following subheadings (you can include others too): What is descriptive writing? / What is narrative writing? / What techniques and methods should I us when writing descriptively? I The five senses / How can I structure my descriptive writing?  Google 'winter scene' and pick one of the images to base a descriptive paragrap	
https://classroom.thenational.academy/lessons/the-effects-of-drugs Complete these two activities, the answers to the true or false quiz is on page to of the document, have a go first before looking at the answers; https://drive.google.com/file/d/1HFmWOrg0fenPsPUL867W7dINMEPx8LI9/viewp=sharing  https://drive.google.com/file/d/1ylOHLEPv3QZV9WhfXzF8YQz-ih-ZHL84/view?usp=sharing  Maths  Students have been set specific lessons to complete based on the topics they we have been covering in the academy. Students should log in to mathswatch.co.uk using their personal login details, which they have all been given out, to access the work they have been set each week. Staff can monitor their progress on this. An issues with personal login details please contact Miss Kelly (Head of Mathematic Email; nkelly@madeleyacademy.com  English  Visit the BBC Bitesize information on writing to describe: https://www.bbc.co.uk/bitesize/guides/zpp4kqt/revision/1  Make notes and then create a leaflet/guide/poster aimed at advising year 7 students about how to write descriptively. It should be eye-catching, detailed an contain the following subheadings (you can include others too): What is descriptive writing? / What is narrative writing? / What techniques and methods should I us when writing descriptively? I The five senses / How can I structure my descriptive writing?  Google 'winter scene' and pick one of the images to base a descriptive paragrap	
Complete these two activities, the answers to the true or false quiz is on page to of the document, have a go first before looking at the answers; https://drive.google.com/file/d/1HFmWOrg0fenPsPUL867W7dINMEPx8LI9/viewp=sharing  https://drive.google.com/file/d/1yIOHLEPv3QZV9WhfXzF8YQz-ih-ZHL84/view?usp=sharing  Maths  Students have been set specific lessons to complete based on the topics they we have been covering in the academy. Students should log in to mathswatch.co.uk using their personal login details, which they have all been given out, to access to work they have been set each week. Staff can monitor their progress on this. An issues with personal login details please contact Miss Kelly (Head of Mathematic Email; nkelly@madeleyacademy.com  English  Visit the BBC Bitesize information on writing to describe: https://www.bbc.co.uk/bitesize/guides/zpp4kqt/revision/1  Make notes and then create a leaflet/guide/poster aimed at advising year 7 students about how to write descriptively. It should be eye-catching, detailed ar contain the following subheadings (you can include others too): What is descriptive writing? / What is narrative writing? / What techniques and methods should I us when writing descriptively? / The five senses / How can I structure my descriptive writing?  Google 'winter scene' and pick one of the images to base a descriptive paragrap	
of the document, have a go first before looking at the answers; https://drive.google.com/file/d/1HFmWOrg0fenPsPUL867W7dINMEPx8LI9/viewp=sharing  https://drive.google.com/file/d/1yIOHLEPv3QZV9WhfXzF8YQz-ih-ZHL84/view?usp=sharing  Maths  Students have been set specific lessons to complete based on the topics they we have been covering in the academy. Students should log in to mathswatch.co.uk using their personal login details, which they have all been given out, to access to work they have been set each week. Staff can monitor their progress on this. An issues with personal login details please contact Miss Kelly (Head of Mathematic Email; nkelly@madeleyacademy.com  English  Visit the BBC Bitesize information on writing to describe: https://www.bbc.co.uk/bitesize/guides/zpp4kqt/revision/1  Make notes and then create a leaflet/guide/poster aimed at advising year 7 students about how to write descriptively. It should be eye-catching, detailed ar contain the following subheadings (you can include others too): What is descriptive writing? / What is narrative writing? / What techniques and methods should I us when writing descriptively? / The five senses / How can I structure my descriptive writing?  Google 'winter scene' and pick one of the images to base a descriptive paragrap	0
https://drive.google.com/file/d/1HFmWOrg0fenPsPUL867W7dINMEPx8LI9/viewp=sharing  https://drive.google.com/file/d/1yIOHLEPv3QZV9WhfXzF8YQz-ih-ZHL84/view?usp=sharing  Maths  Students have been set specific lessons to complete based on the topics they we have been covering in the academy. Students should log in to mathswatch.co.uk using their personal login details, which they have all been given out, to access twork they have been set each week. Staff can monitor their progress on this. An issues with personal login details please contact Miss Kelly (Head of Mathematic Email; nkelly@madeleyacademy.com  English  Visit the BBC Bitesize information on writing to describe: https://www.bbc.co.uk/bitesize/guides/zpp4kqt/revision/1  Make notes and then create a leaflet/guide/poster aimed at advising year 7 students about how to write descriptively. It should be eye-catching, detailed an contain the following subheadings (you can include others too): What is descriptive writing? / What is narrative writing? / What techniques and methods should I us when writing descriptively? / The five senses / How can I structure my descriptive writing?  Google 'winter scene' and pick one of the images to base a descriptive paragrap	•
https://drive.google.com/file/d/1ylOHLEPv3QZV9WhfXzF8YQz-ih-ZHL84/view?usp=sharing  Maths  Students have been set specific lessons to complete based on the topics they we have been covering in the academy. Students should log in to mathswatch.co.ul using their personal login details, which they have all been given out, to access the work they have been set each week. Staff can monitor their progress on this. An issues with personal login details please contact Miss Kelly (Head of Mathematic Email; nkelly@madeleyacademy.com  English  Visit the BBC Bitesize information on writing to describe: https://www.bbc.co.uk/bitesize/guides/zpp4kqt/revision/1  Make notes and then create a leaflet/guide/poster aimed at advising year 7 students about how to write descriptively. It should be eye-catching, detailed an contain the following subheadings (you can include others too): What is descriptive writing? / What is narrative writing? / What techniques and methods should I us when writing descriptively? / The five senses / How can I structure my descriptive writing?  Google 'winter scene' and pick one of the images to base a descriptive paragrap	?us
https://drive.google.com/file/d/1yIOHLEPv3QZV9WhfXzF8YQz-ih-ZHL84/view?usp=sharing  Maths  Students have been set specific lessons to complete based on the topics they we have been covering in the academy. Students should log in to mathswatch.co.uk using their personal login details, which they have all been given out, to access to work they have been set each week. Staff can monitor their progress on this. And issues with personal login details please contact Miss Kelly (Head of Mathematic Email; nkelly@madeleyacademy.com  Visit the BBC Bitesize information on writing to describe: https://www.bbc.co.uk/bitesize/guides/zpp4kqt/revision/1  Make notes and then create a leaflet/guide/poster aimed at advising year 7 students about how to write descriptively. It should be eye-catching, detailed and contain the following subheadings (you can include others too): What is descriptive writing? / What is narrative writing? / What techniques and methods should I use when writing descriptively? / The five senses / How can I structure my descriptive writing?  Google 'winter scene' and pick one of the images to base a descriptive paragrap	
Maths  Students have been set specific lessons to complete based on the topics they we have been covering in the academy. Students should log in to mathswatch.co.uk using their personal login details, which they have all been given out, to access the work they have been set each week. Staff can monitor their progress on this. An issues with personal login details please contact Miss Kelly (Head of Mathematic Email; <a href="mailto:nkelly@madeleyacademy.com">nkelly@madeleyacademy.com</a> English  Visit the BBC Bitesize information on writing to describe: <a href="https://www.bbc.co.uk/bitesize/guides/zpp4kqt/revision/1">https://www.bbc.co.uk/bitesize/guides/zpp4kqt/revision/1</a> Make notes and then create a leaflet/guide/poster aimed at advising year 7 students about how to write descriptively. It should be eye-catching, detailed an contain the following subheadings (you can include others too): <a href="https://what is narrative writing?/">What is narrative writing?/</a> / <a href="https://what techniques and methods should I uswhen writing descriptively?/">https://www.bbc.co.uk/bitesize/guides/zpp4kqt/revision/1</a> Google 'winter scene' and pick one of the images to base a descriptive paragrap	
Maths  Students have been set specific lessons to complete based on the topics they we have been covering in the academy. Students should log in to mathswatch.co.uk using their personal login details, which they have all been given out, to access the work they have been set each week. Staff can monitor their progress on this. An issues with personal login details please contact Miss Kelly (Head of Mathematic Email; <a href="mailto:nkelly@madeleyacademy.com">nkelly@madeleyacademy.com</a> English  Visit the BBC Bitesize information on writing to describe: <a href="https://www.bbc.co.uk/bitesize/guides/zpp4kqt/revision/1">https://www.bbc.co.uk/bitesize/guides/zpp4kqt/revision/1</a> Make notes and then create a leaflet/guide/poster aimed at advising year 7 students about how to write descriptively. It should be eye-catching, detailed an contain the following subheadings (you can include others too): <a href="https://what is narrative writing?/">What is narrative writing?/</a> / <a href="https://what techniques and methods should I uswhen writing descriptively?/">https://www.bbc.co.uk/bitesize/guides/zpp4kqt/revision/1</a> Google 'winter scene' and pick one of the images to base a descriptive paragrap	
have been covering in the academy. Students should log in to mathswatch.co.uk using their personal login details, which they have all been given out, to access the work they have been set each week. Staff can monitor their progress on this. An issues with personal login details please contact Miss Kelly (Head of Mathematic Email; nkelly@madeleyacademy.com  English  Visit the BBC Bitesize information on writing to describe: https://www.bbc.co.uk/bitesize/guides/zpp4kqt/revision/1  Make notes and then create a leaflet/guide/poster aimed at advising year 7 students about how to write descriptively. It should be eye-catching, detailed an contain the following subheadings (you can include others too): What is descriptive writing? / What is narrative writing? / What techniques and methods should I use when writing descriptively? The five senses / How can I structure my descriptive writing?  Google 'winter scene' and pick one of the images to base a descriptive paragrap	
have been covering in the academy. Students should log in to mathswatch.co.uk using their personal login details, which they have all been given out, to access the work they have been set each week. Staff can monitor their progress on this. An issues with personal login details please contact Miss Kelly (Head of Mathematic Email; nkelly@madeleyacademy.com  English  Visit the BBC Bitesize information on writing to describe: https://www.bbc.co.uk/bitesize/guides/zpp4kqt/revision/1  Make notes and then create a leaflet/guide/poster aimed at advising year 7 students about how to write descriptively. It should be eye-catching, detailed an contain the following subheadings (you can include others too): What is descriptive writing? / What is narrative writing? / What techniques and methods should I use when writing descriptively? The five senses / How can I structure my descriptive writing?  Google 'winter scene' and pick one of the images to base a descriptive paragrap	
using their personal login details, which they have all been given out, to access the work they have been set each week. Staff can monitor their progress on this. An issues with personal login details please contact Miss Kelly (Head of Mathematic Email; <a href="mailto:nkelly@madeleyacademy.com">nkelly@madeleyacademy.com</a> English  Visit the BBC Bitesize information on writing to describe: <a href="https://www.bbc.co.uk/bitesize/guides/zpp4kqt/revision/1">https://www.bbc.co.uk/bitesize/guides/zpp4kqt/revision/1</a> Make notes and then create a leaflet/guide/poster aimed at advising year 7 students about how to write descriptively. It should be eye-catching, detailed an contain the following subheadings (you can include others too): <a href="https://what is narrative writing?/">What is narrative writing?/</a> / <a href="https://what.is.narrative.writing?/">What techniques and methods should I us when writing descriptively?/</a> / <a href="mailto:The five senses/">The five senses/</a> / <a href="https://www.bbc.co.uk/bitesize/guides/zpp4kqt/revision/1">How can I structure my descriptive writing?/</a> / <a href="https://www.bbc.co.uk/bitesize/guides/zpp4kqt/revision/1">https://www.bbc.co.uk/bitesize/guides/zpp4kqt/revision/1</a> Google 'winter scene' and pick one of the images to base a descriptive paragrap.	uld
work they have been set each week. Staff can monitor their progress on this. An issues with personal login details please contact Miss Kelly (Head of Mathematic Email; <a href="mailto:nkelly@madeleyacademy.com">nkelly@madeleyacademy.com</a> English  Visit the BBC Bitesize information on writing to describe: <a href="https://www.bbc.co.uk/bitesize/guides/zpp4kqt/revision/1">https://www.bbc.co.uk/bitesize/guides/zpp4kqt/revision/1</a> Make notes and then create a leaflet/guide/poster aimed at advising year 7 students about how to write descriptively. It should be eye-catching, detailed an contain the following subheadings (you can include others too): <a href="https://what is narrative writing?/">What is narrative writing?/</a> / <a href="https://what is narrative writing?/">What techniques and methods should I us when writing descriptively?/</a> / <a href="https://mwiting.net/Thefive senses/">Thefive senses/</a> / <a href="https://mwiting.net/How can I structure my descriptive writing?">How can I structure my descriptive writing?</a> Google 'winter scene' and pick one of the images to base a descriptive paragrap	
issues with personal login details please contact Miss Kelly (Head of Mathematic Email; nkelly@madeleyacademy.com  Visit the BBC Bitesize information on writing to describe: https://www.bbc.co.uk/bitesize/guides/zpp4kqt/revision/1  Make notes and then create a leaflet/guide/poster aimed at advising year 7 students about how to write descriptively. It should be eye-catching, detailed ar contain the following subheadings (you can include others too): What is descriptive writing? / What is narrative writing? / What techniques and methods should I us when writing descriptively? / The five senses / How can I structure my descriptive writing?  Google 'winter scene' and pick one of the images to base a descriptive paragrap	ıe
English  Visit the BBC Bitesize information on writing to describe: <a href="https://www.bbc.co.uk/bitesize/guides/zpp4kqt/revision/1">https://www.bbc.co.uk/bitesize/guides/zpp4kqt/revision/1</a> Make notes and then create a leaflet/guide/poster aimed at advising year 7 students about how to write descriptively. It should be eye-catching, detailed an contain the following subheadings (you can include others too): <a href="https://what is narrative writing?">What is narrative writing?</a> / <a href="https://what.is.narrative.writing?">What techniques and methods should I us when writing descriptively?</a> / <a href="https://www.bbc.co.uk/bitesize/guides/zpp4kqt/revision/1">https://www.bbc.co.uk/bitesize/guides/zpp4kqt/revision/1</a> Google 'What is narrative writing? / <a href="https://www.bbc.co.uk/bitesize/guides/zpp4kqt/revision/1">https://www.bbc.co.uk/bitesize/guides/zpp4kqt/revision/1</a> Google 'What is narrative writing? / <a href="https://www.bbc.co.uk/bitesize/guides/zpp4kqt/revision/1">What is narrative writing?</a> / <a href="https://www.bbc.co.uk/bitesize/guides/zpp4kqt/revision/1">What is descriptive writing?</a> / <a href="https://www.bbc.co.uk/bitesize/guides/zpp4kqt/revision/1">https://www.bbc.co.uk/bitesize/guides/zpp4kqt/revision/1</a> Google 'winter scene' and pick one of the images to base a descriptive paragrap.	/
Visit the BBC Bitesize information on writing to describe: <a href="https://www.bbc.co.uk/bitesize/guides/zpp4kqt/revision/1">https://www.bbc.co.uk/bitesize/guides/zpp4kqt/revision/1</a> Make notes and then create a leaflet/guide/poster aimed at advising year 7 students about how to write descriptively. It should be eye-catching, detailed ar contain the following subheadings (you can include others too): <a href="https://what is descriptively">What is descriptively</a> / <a href="https://www.bbc.co.uk/bitesize/guides/zpp4kqt/revision/1">What is descriptively</a> / <a href="https://www.bbc.co.uk/bitesize/guides/zpp4kqt/revision/1">https://www.bbc.co.uk/bitesize/guides/zpp4kqt/revision/1</a> Make notes and then create a leaflet/guide/poster aimed at advising year 7 students about how to write descriptively. It should be eye-catching, detailed ar contain the following subheadings (you can include others too): <a href="https://www.bbc.co.uk/bitesize/guides/zpp4kqt/revision/1">What is descriptive writing? / What is narrative writing? / What techniques and methods should I us when writing descriptively? / The five senses / How can I structure my descriptive writing?</a> Google 'winter scene' and pick one of the images to base a descriptive paragrap	3)
describe: <a href="https://www.bbc.co.uk/bitesize/guides/zpp4kqt/revision/1">https://www.bbc.co.uk/bitesize/guides/zpp4kqt/revision/1</a> Make notes and then create a leaflet/guide/poster aimed at advising year 7 students about how to write descriptively. It should be eye-catching, detailed ar contain the following subheadings (you can include others too): <a href="https://what is descriptively/writing?">What is narrative writing?</a> / <a href="https://www.bbc.co.uk/bitesize/guides/zpp4kqt/revision/1">What is descriptively?</a> / <a href="https://www.bbc.co.uk/bitesize/guides/zpp4kqt/revision/1">What is descriptively?</a> / <a href="https://www.bbc.co.uk/bitesize/guides/zpp4kqt/revision/1">What is descriptive writing?</a> / <a href="https://www.bbc.co.uk/bitesize/guides/zpp4kqt/revision/1">What is descriptive/writing?</a> / <a href="https://www.bbc.co.uk/bitesize/guides/zpp4kqt/revision/1">What is descriptive/writing?</a> / <a href="https://www.bbc.co.uk/bitesize/guides/zpp4kqt/revision/1">https://www.bbc.co.uk/bitesize/guides/zpp4kqt/revision/1</a> / <a href="https://www.bbc.co.uk/bitesize/guides/zpp4kqt/revision/1">https://www.bbc.co.uk/bitesize/guides/zpp4kqt/revision/1</a> / <a href="https://www.bbc.co.uk/bitesize/guides/zpp4kqt/revision/1">https://www.bbc.co.uk/bitesize/guides/zpp4kqt/revision/1</a> / <a href="https://www.bbc.co.uk/bitesize/guides/zpp4kqt/revision/1">https://www.bbc.co.uk/bitesize/guides</a>	
Make notes and then create a leaflet/guide/poster aimed at advising year 7 students about how to write descriptively. It should be eye-catching, detailed ar contain the following subheadings (you can include others too): <a href="https://www.writing?">What is narrative writing?</a> / <a href="https://www.writing?">What techniques and methods should I us when writing descriptively?</a> / <a href="https://www.mriting?">The five senses</a> / <a href="https://www.mriting?">How can I structure my descriptive writing?</a> <a href="https://www.mriting?">Google 'winter scene'</a> and pick one of the images to base a descriptive paragrap	
students about how to write descriptively. It should be eye-catching, detailed an contain the following subheadings (you can include others too): What is descriptive writing? / What is narrative writing? / What techniques and methods should I use when writing descriptively? / The five senses / How can I structure my descriptive writing?  Google 'winter scene' and pick one of the images to base a descriptive paragrap	
students about how to write descriptively. It should be eye-catching, detailed an contain the following subheadings (you can include others too): What is descriptive writing? / What is narrative writing? / What techniques and methods should I use when writing descriptively? / The five senses / How can I structure my descriptive writing?  Google 'winter scene' and pick one of the images to base a descriptive paragrap	
contain the following subheadings (you can include others too): What is descriptions writing? / What is narrative writing? / What techniques and methods should I us when writing descriptively? / The five senses / How can I structure my descriptive writing?  Google 'winter scene' and pick one of the images to base a descriptive paragrap	
writing? / What is narrative writing? / What techniques and methods should I us when writing descriptively? / The five senses / How can I structure my descriptive writing?  Google 'winter scene' and pick one of the images to base a descriptive paragrap	d
when writing descriptively? / The five senses / How can I structure my descriptive writing?  Google 'winter scene' and pick one of the images to base a descriptive paragrap	<u>ve</u>
writing?  Google 'winter scene' and pick one of the images to base a descriptive paragrap	2
Google 'winter scene' and pick one of the images to base a descriptive paragrap	
1	on
- you should aim to follow the guidance on BBC Bitesize and include at least 5 of	the
techniques listed. Underline and label where you have included these technique	<b>5.</b>
<b>EXTENSION</b> - extend your description into a story.	
Create your own quiz to help you learn the techniques you should be using whe	
writing descriptively - this could be flashcards, multiple choice etc. Get someone	at
home to quiz you regularly to help you commit these techniques to memory.	
Geography Research the River Tees.	
Where is it? How long? Etc. You can make a poster/fact file/notes etc. Include	
images and pictures if you can.	
History skills and Norman invasion recap	

The second secon
https://drive.google.com/file/d/14cg8HsTodapsu6opa9oudbNGxkuMO5ox/view?us p=sharing
Use the internet and links on the document to complete the document on the link above. Remember to download the document by clicking the downward arrow and then saving the document on your computer.
Bonjour year 7! Follow the link below to find the week 13 work.  https://drive.google.com/drive/folders/1HDnmaJno1nw297IOk6MPafRFQBToVH64  ?usp=sharing
Next, go to <a href="https://www.languagenut.com">www.languagenut.com</a> and complete the tasks set for you. Your log-in details are in the Google drive above.
Follow the link below to a mini project on smart and modern materials.
Complete the research table on slide 2 to explain the features and uses of a variety of smart and modern materials. You will need to use the internet to find out most of the information here.
https://drive.google.com/file/d/1ekzo45ywmzcLhGrLdX6u8nUgAW03KwaV/view?usp=sharing
Visit <a href="https://learningmusic.ableton.com/">https://learningmusic.ableton.com/</a> and work through the sections on 'beats' and 'notes and scales'.
A Career in Performing Arts 7  Over the last few weeks you have explored different performing arts job roles. This week you have the opportunity to explore the role of a <b>Technical Director</b> and take a look at the way a show is managed backstage.
Meet Mark Henstridge who is the Technical Director for the touring production of Aladdin the Musical. Watch the video to see how organises a huge production backstage. <a href="https://www.youtube.com/watch?v=7vCTmv1l5Qc">https://www.youtube.com/watch?v=7vCTmv1l5Qc</a>
<b>Activity:</b> Create a <b>poster</b> about the role of a <b>Technical Director</b> . What are they responsible for? Give some examples of the tasks they do to make sure a show is successful. Why do you think Mark finds his job role so exciting?
Thank you to everyone who has sent in their scores for Mr Darlington's tennis challenge. Congratulations to Reece Greenwood on his fantastic scores in tennis!
Athletics 1500m challenge - https://youtu.be/yT2vzxEVsvY Cricket
Batting - https://www.youtube.com/watch?v=JPAEHL1QLMk - https://youtu.be/2dAtxcntiil Football
Ongoing - 12 day challenge - https://youtu.be/BXX2s6SX31o
Ball Mastery Challenge 1 - https://www.youtube.com/watch?v=nb_wdxz48pc
Have a look at the work of the artist Andy Goldsworthy, he created sculptures out of found objects. Create your own sculpture from found objects in the garden, on a walk or at home. You could use pebble, leave, sticks, fruit, lego etc. Take a photo. <a href="https://www.pinterest.com/search/pins/?rs=ac&amp;len=2&amp;q=andy%20goldsworthy%2">https://www.pinterest.com/search/pins/?rs=ac&amp;len=2&amp;q=andy%20goldsworthy%2</a> Oart&eq=andy%20go&etsIf=13144  Here are some examples

Enterprise	Use the online textbook – you can download it to your computer (see top right) but don't print it. Paste the link into the search bar. <a href="https://bep.education/wp-content/uploads/2018/03/Your-Money-Matters.pdf">https://bep.education/wp-content/uploads/2018/03/Your-Money-Matters.pdf</a>
	<b>3 weeks work:</b> Students to use notes to complete activities on pages 56-59.
ICT	The Inspiring Digital Enterprise Award, known as iDEA, is an international programme that helps you develop and demonstrate your digital, enterprise and employability skills for free. Students work towards badges. iDEA badges are short interactive online modules, created in consultation with industry experts. https://idea.org.uk/x/MA_Yr7
	https://idea.org.uk/ (Work towards Bronze/Silver award)
Hospitality	1. Health and wellbeing: Play the <u>Eatwell challenge interactive game</u> . Record your
(optional)	score. Did you get all 20 correct? If not, make a note of what you didn't get correct and try again. Did you improve?

# Year 7 Week 14 6 July 2020

ONLINE	https://www.bbc.co.uk/bitesize/dailylessons
LESSONS	https://www.thenational.academy/online-classroom/subjects/#subjects
	Go onto the Academy website to watch Mr Hall's video message to you
Science	Periodic Table
	Watch this lesson on the periodic table completing any activities as you go through;
	https://classroom.thenational.academy/lessons/the-periodic-table
	There's more information and activities here if you want to do more on the periodic
	table;
	https://www.bbc.co.uk/bitesize/guides/z84wjxs/revision/1
	Complete this worksheet on the periodic table;
	https://drive.google.com/file/d/1LMAFZohysP2whf6Q134KeoVt4DH0OVLk/view?us
	<u>p=sharing</u>
	Design an illustrated information card on your favourite element, for inspiration
	watch these videos of famous faces describing their favourite element. Your card
	should have facts of your chosen element, why is it your favourite? Maybe some
	uses or how it reacts with other elements?
	https://www.stem.org.uk/resources/collection/3952/my-favourite-element-
	suitable-home-teaching
Maths	Students have been set specific lessons to complete based on the topics they would
	have been covering in the academy. Students should log in to mathswatch.co.uk
	using their personal login details, which they have all been given out, to access the
	work they have been set each week. Staff can monitor their progress on this. Any
	issues with personal login details please contact Miss Kelly (Head of Mathematics)
	Email; nkelly@madeleyacademy.com
English	Pick a photo of a positive memory for you or recall a positive memory. Write a
	descriptive narrative based around this memory. You should use the techniques
	which you included in your guide last week. Your description should be at least 2
	pages long.
	<b>EXTENSION:</b> Write a poem based around the memory featured in your story. Once
	completed note down 3 similarities and 2 differences between the two texts on

	based on your memory. You could also evaluate your writing - giving the pros and cons of each version of the memory and explaining which one you prefer and why.
	cons of each version of the memory and explaining which one you prefer and why.
Geography	River Tees *CONTINUED
	Watch this 20-minute video about the course of the River Tees.
	https://www.youtube.com/watch?v=SlwgwSvb6Rg
	TASK: <i>Either</i> produce an annotated sketch of the course of the river, identifying
	how the river changes and the river landforms along its course, <b>Or</b> write a 1 page summary about the River Tees.
History	Medieval life recap
Thistory	https://drive.google.com/file/d/1PEq-
	HaQ1vcOgGrbHWpoDO9xLDDF7JLKW/view?usp=sharing
	Use the internet and links on the document to complete the document on the link
	above. Remember to download the document by clicking the downward arrow and
	then saving the document on your computer.
French	Bonjour year 7! Follow the link below to find the week 14 work.
	https://drive.google.com/drive/folders/1HDnmaJno1nw297IOk6MPafRFQBToVH64
İ	?usp=sharing
	Next, go to www.languagenut.com and complete the tasks set for you. Your log-in
	details are in the Google drive above.
DT	Follow the link below to a mini project on smart and modern materials.
	Look as slides 3 and 4. Create a fact sheet about Thermochromic pigments, shape
	memory alloys and photochromic pigments.
	https://drive.google.com/file/d/1ekzo45ywmzcLhGrLdX6u8nUgAW03KwaV/view?u
	sp=sharing
Music	Visit <a href="https://learningmusic.ableton.com/">https://learningmusic.ableton.com/</a> and work through the sections on 'chords' and 'basslines'
Perf Arts	A career in Performing Arts 8
	Over the last few weeks you have explored different performing arts job roles. And these were only a few of the important roles who work together to create a show! All these roles work together to form a <b>production company</b> . This week lets investigate how a production company works together as a <b>team</b> to create a show.
	Watch a <b>backstage tour</b> of a famous theatre — <b>The National Theatre in London.</b> As you watch, look out for any <b>new job roles</b> - for example, a stage manager. How do these roles help the production?
	https://www.youtube.com/watch?v=oBV8pqN4MFs
	<b>Activity</b> : Now create a <b>poster</b> about the <b>importance of teamwork</b> . Why do you think is it so important for all these different roles to work together? If you can, try to include some examples of how different roles work together to make a brilliant show.
PE	Athletics Long Jump - https://youtu.be/xps1DLEK7SQ
	Cricket
	Bowling - https://www.youtube.com/watch?v=YzzgPepcoFU
	https://www.youtube.com/watch?v=YzzgPepcoFU
	Football

	Ball Mastery Challenge 2 - https://www.youtube.com/watch?v=bF2Bdw7lz8s
Art	Look at the work of Mark Wigan, type in 'Mark Wigan art' on Google images.
	He uses tightly grouped line images. He regularly adds faces and eyes to objects
	such as TV's. His work is a mixture of objects, people, creatures and monsters.
	Fill a piece of paper with doodles. Look around you for inspiration. You could draw
	family, pets, cups, TV, food etc. and join the objects with lines, shapes, words and
	patterns.
	You should aim to have no empty space on the page. Use pencil or black pen.
Enterprise	Use the online textbook – you can download it to your computer (see top right) but
	don't print it. Paste the link into the search bar. <a href="https://bep.education/wp-">https://bep.education/wp-</a>
	content/uploads/2018/03/Your-Money-Matters.pdf
	<b>3 weeks work:</b> Students to use notes to complete activities on pages 56-59.
ICT	Carry on working to achieve the Inspiring Digital Enterprise Award
	https://idea.org.uk/ (Work towards Bronze/Silver award)
Hospitality	2. Literacy: Look at the Dairy farming presentation/video. Make a list of three
(optional)	pieces of information you have learnt from the videos. Imagine that you were a
	dairy farmer. Write a small story of your day working on a dairy farm. You can
	include some pictures to bring it to life! (Here's some information -
	a <u>frieze</u> , <u>poster</u> and <u>booklet</u> .)

# Year 7 Week 15 13 July 2020

ONLINE	https://www.bbc.co.uk/bitesize/dailylessons
LESSONS	https://www.thenational.academy/online-classroom/subjects/#subjects
Science	Pressure Watch this lesson on Pressure completing any activities as you go through; <a href="https://classroom.thenational.academy/lessons/pressure">https://classroom.thenational.academy/lessons/pressure</a> There's more information and activities here if you want to do more; <a href="https://www.bbc.co.uk/bitesize/topics/z4brd2p/articles/z6dvgdm">https://www.bbc.co.uk/bitesize/topics/z4brd2p/articles/z6dvgdm</a> Complete this work sheet on calculating pressures using the equation Pressure = Force / Area <a href="https://drive.google.com/file/d/1J2RDHchwl1rhu1fYNsSMe1uhMV_5FCmT/view?usp=sharing">https://drive.google.com/file/d/1J2RDHchwl1rhu1fYNsSMe1uhMV_5FCmT/view?usp=sharing</a>
	If you have help from an adult and the resources have a go at making a Cartesian diver. Can you explain how it works? <a href="https://www.youtube.com/watch?v=DU8wONWjIXg">https://www.youtube.com/watch?v=DU8wONWjIXg</a>
Maths	Students have been set specific lessons to complete based on the topics they would have been covering in the academy. Students should log in to mathswatch.co.uk using their personal login details, which they have all been given out, to access the work they have been set each week. Staff can monitor their progress on this. Any issues with personal login details please contact Miss Kelly (Head of Mathematics) Email; <a href="mailto:nkelly@madeleyacademy.com">nkelly@madeleyacademy.com</a>
English	This week you are going to become a spoken word artist.  Watch this clip from the Penguin Platform  (https://www.youtube.com/watch?v=aELkV3vUFkk) and read the advice from The Children's Poetry

	Archive (https://childrens.poetryarchive.org/teach/resources/mission-write-a-poem-using-the-archive/).
	Now research an issue you feel strongly about or a topic which has recently appeared in the news - you are going to write and perform a spoken word poem which features all of your learning so far this half term. If you are struggling for inspiration listen to Prince EA on YouTube.
	Produce a draft copy of your poem. Label and highlight the language features you have used and the form you have used
	Create a best copy of your poem - lay it out in a way which reflects your ideas - use colour, font and layout to highlight important ideas. Perform your poem to someone at home  (https://www.youtube.com/watch?time_continue=16&v=RvV23xoZRkl&feature=e
C l	mb_title)
Geography	Go on Bitesize KS3 Geography <a href="https://www.bbc.co.uk/bitesize/topics/zs92tfr">https://www.bbc.co.uk/bitesize/topics/zs92tfr</a> Use the two learner guides: The water cycle and river terminology & River landforms - Go over the content <i>Revise</i> plus complete the <i>Tests</i> .  There are also 16 video clips you can watch.
History	The Tudors and English Civil War recap
	https://drive.google.com/file/d/1PP3e8gnQkDJrvOh3mi9xJmAL0gAsbedF/view?usp
	<u>=sharing</u>
	Use the internet and links on the document to complete the document on the link above. Remember to download the document by clicking the downward arrow and then saving the document on your computer.
French	Bonjour year 7! This week you are going to be making a time capsule about your memories from Year 7 at Madeley Academy. Follow the link below to find the week 15 document with instructions on what to do.
	https://drive.google.com/drive/folders/1HDnmaJno1nw297lOk6MPafRFQBToVH64
DT	<u>?usp=sharing</u> Follow the link below to a mini project on smart and modern materials.
	Complete the design task on slide 7 by following the instructions carefully.
	https://drive.google.com/file/d/1ekzo45ywmzcLhGrLdX6u8nUgAW03KwaV/view?usp=sharing
Music	Visit <a href="https://learningmusic.ableton.com/">https://learningmusic.ableton.com/</a> and have a go at completing the sections
Perf Arts	on 'melodies' and 'song structures'. Can you create your own piece of music?  A Career in Performing Arts 9
Pen Aits	Well done! Over the last few weeks, you have learnt about different job roles. And how they work together to create an amazing production team.
	Now imagine you are a <b>producer</b> of a new musical show. You will need to hire an <b>amazing production team</b> to make a <b>brilliant show</b> . To help you do this, use your knowledge to create an <b>exciting advert</b> for <b>one job role</b> . You can pick from any of the roles you have explored over the weeks.
	Your advert should tell the reader about the role, so try to include the following details: the job title; a job description - what they will do in the job; the hours they will work; how much they will earn. Also add in three/four skills you think are important. Do they need to be great listeners, or creative people? Don't forget teamwork! Thinking about your <i>EPIC skills</i> may help you decide.
	Top tip! – revising your chosen job will help you create your advert.

PE	<u>Athletics</u>
	Triple Jump - <a href="https://youtu.be/z_9Na575IL8">https://youtu.be/z_9Na575IL8</a>
	<u>Cricket</u>
	Fielding - https://www.youtube.com/watch?v=J9EGTYdI7Es
	https://www.youtube.com/watch?v=J9EGTYdl7Es
	<u>Football</u>
	Ball Mastery Challenge 3 https://www.youtube.com/watch?v=VVOun_bykWk
Art	Develop you Mark Wigan inspired drawing. You could draw it again, but this time
	use colour (pen or paint) You could add graduated shading and blended colour. You
	could make a collage using coloured paper. Or you could combine ideas from Andy
	Goldsworthy and Mark Wigan and draw onto pebbles to add faces or images to
	them, group them closely together and then take a photo.
Enterprise	Use the online textbook – you can download it to your computer (see top right) but
	don't print it. Paste the link into the search bar. <a href="https://bep.education/wp-">https://bep.education/wp-</a>
	content/uploads/2018/03/Your-Money-Matters.pdf
	<b>3 weeks work:</b> Students to use notes to complete activities on pages 56-59.
ICT	Carry on working to achieve the Inspiring Digital Enterprise Award – Have you
	achieved the Bronze Award yet? See if you can achieve the Silver.
	https://idea.org.uk/ (Work towards Bronze/Silver award)
Hospitality	3. Food and geography: Look in your kitchen cupboards. List the ingredients that
(optional)	could be used to add flavour to food, such as herbs, spices, stock cubes, mustard or
	tomato purée. Choose one and research where it is grown and how it is made or
	produced. Name as many recipes as you can where it could be used.

<u>SUMMER RECAP</u> We are looking forward to you returning in September and to help you revise the work you have done at home, each subject has focused on the key areas and topics that you <u>should recap over the summer</u>. There are also some fun links at the bottom that you may wish to look at.

Science	1. States of matter – the properties and examples of Solids, Liquids and Gases
	2. Food chains and Food webs
	3. Our solar system and items found in space
	4. Acids and Alkalis and uses of indicators
	5. Speed equation and its units
Maths	Averages and range
	Multiplying and dividing without a calculator
	3. Working with negatives
	4. Factors, multiples and primes
	5. Calculating with decimals
	Mathswatch tasks will be set to help students to revise these topics
English	1. Revise all the work on poetry completed this half term - you should know and be
	able to use all the terminology from Week 10-12 and from your Home Learning
	booklet.
	2. Revise the features of writing to inform, especially the newspaper article form.
	Revise the key features of a newspaper article, read an article daily on myON
	news <a href="https://readon.myon.co.uk/news/index.html?edition=838">https://readon.myon.co.uk/news/index.html?edition=838</a> or CBBC Newsround
	and have a go at writing your own articles on everyday life or issues which capture
	your attention.


	3. Understand what is meant by the term 'conflict' - find examples of conflict issues
	in the world news over the holidays.
	4. Revise the features of descriptive and narrative writing. Write a description or
	narrative week based around a photo, developing your use of the senses and
	accurate spelling, vocabulary and punctuation.
	5. Research the following poets - Wilfred Owen, Siegfried Sassoon, Benjamin
	Zephaniah - produce a fact-file about each of these poets, when they wrote and key
	issues they wrote about.
DT	1. Softwoods and hardwoods – what are they? Can you name examples?
	2. What does CAD and CAM stand for? Name a piece of CAD software + CAM
	hardware.
	3. What does MDF stand for? Name two other manufactured boards.
	4. What is a renewable resource? What is a non-renewable resource?
	5. What are single use plastics? How can we reduce our usage of them?
PE	1. Continue with PE with Joe Wicks (now on 3 days a week)
	2. See if you can beat your scores on the tennis challenge
	3. Repeat the football 12 day challenge – see if you can beat your scores
	4. Go on a bike ride at least once a week
	5. Create your own tik tok dance
French	1. Know vocabulary for holidays (use your booklet or go to
	https://quizlet.com/gb/414785443/kerboodle-allez-1-unit-7-destination-
	vacances-flash-cards/)
	2. Know how to use the present tense (https://app.senecalearning.com/dashboard/join-
	class/w2rwgizh7w and www.languagenut.com)
	3. Know key vocabulary from year 7 (use your booklet or go to
	https://quizlet.com/join/JjcrjnedU)
	4. Finish your time capsule
	5. Practise your language skills from year 7 ( <u>www.languagenut.com</u> )
Music	1. How to read the notes on a stave
	2. How to find the notes on a keyboard.
	3. How to read rhythms from notation.
	4. Instruments of the Orchestra
	5. Different styles of music from around the world.
Geography	Produce a revision booklet/notes on
	1. Water cycle
	2. Features of the River Basin
	3. Course of a river
	4. River Landforms
	5. Case studies/examples of flooding.
Art	1. What are the colours of the colour wheel? Recap what the Primary and secondary
	colours are. What primary colours are used to make each of the secondary colours?
	2. Doodle. Draw what comes into your head. This will make you think quickly and will
	develop creativity.
	3. If you have a camera available to you, take photos of things that you see and
	interest you regularly. This will help to inspire you to decide what you want to draw.
	4. Experiment with using different things to draw with. You can use pencil, pastel,
	charcoal, chalk, pen, biro. You can even use coffee to paint with. Look closely at
	what ou are drawing to try and show texture and shape.
	5. Please feel free to keep in contact with me by email on
	sllewellyn@madeleyacademy.com if you would like challenges, activities, feedback
	or advice over the summer.
History	The impact William the Conqueror had on England after his invasion
	2. The structure of Medieval Life
	2. The structure of medical life

	3. The significance of Tudor monarchs
	4. The reasons for the English Civil War
Enterprise	Students to use the Saving section of the textbook to create a revision document
	(poster, infographic, fact sheet) on different savings accounts and the benefits of
	savings money as an adult.
ICT	1. E-Safety & Online Etiquette
	2. Fake News
	3. Input/output and storage devices
	4. Cloud Storage
	5. Binary
	A Revision tool for topics covered this year is here:
	https://www.bbc.co.uk/bitesize/subjects/zvc9q6f
	(BBC Bitesize KS3 Computer Science)
Perf Arts	Revise the different performing arts job roles ready for your first unit of
	work next year.
	<ol> <li>What are the different performing arts job roles? Read through</li> </ol>
	notes/posters you have made on the job roles and remind yourself of all the
	different roles you have investigated. What do they do? Remind yourself of
	what each role does. What do they do to help a show become successful?
	For example, an actor has to learn their lines and become a character to help
	tell the story to an audience.
	2. Which are your favourite roles and why? Make a list of your three favourite
	roles. Can you explain why you think these roles are the most interesting?
	3. Why is teamwork important? Why it is it so important that a team works
	brilliantly together? Can you explain how the <b>production team</b> work
	together to make a show successful?
	4. Your favourite role. Pick <u>one</u> favourite job role. If you were employed to do
	this job, what would you do to help make the show brilliant for an audience?
	<b>Extension activity</b> – if you can, watch a musical over the holidays to see the results
	of a production team and performers working together.

# Fun Activities / Resources:

https://stories.audible.com/start-listen	Free stories to listen to – all ages
https://www.bighistoryproject.com/home	Interesting activities on Science,
	History and Geography
https://blockly.games/	Free computer programming
https://www.bbc.co.uk/cbbc/joinin/about-blue-peter-	Earn a Blue Peter Badge
<u>badges</u>	
https://achemicalorthodoxy.wordpress.com/2019/03/13/all-	Free Chemistry and Physics resources
the-slop-you-need/	
https://www.crestawards.org/	Science awards you can complete at
	home
https://www.futurelearn.com/	Access to lots of new courses – learn
	new skills

# Work from previous weeks



# YEAR 7 WORKING FROM HOME #4

We understand it is different and difficult to work at home however, it is important that you try your best to keep on top of your studies. You should be aiming for around <u>3 hours work each day</u>. Any issues, please email your personal tutor or subject teacher.

If you need any help and support, please contact your Year Manager Mr Hall rhall@madeleyacademy.com

## **2 Excellent Resources to help you:**

BBC BITESIZE DAILY LESSONS	OAK ACADEMY ONLINE LESSONS
BBC Bitesize is broadcasting daily lessons	The National Oak Academy has lessons and
and these would be really useful to take	resources for each Year Group on specific
part in. Daily lessons and podcasts for all	subjects:
ages on lots of subjects. These are also on	
BBC iplayer and available on the <u>red button</u>	https://www.thenational.academy/online-
on your TV.	classroom/subjects/#subjects
https://www.bbc.co.uk/bitesize/dailylessons	
BBC Bitesize Daily Lesson Schedule available	
here:	
https://www.bbc.co.uk/bitesize/articles/znb	
nscw?dm_i=3YNL,14FJQ,2M6RHG,3Y9FW,1	

### Some fun things to try:

Cooking & Food: there are a huge range of activities, videos and recipes that you can do. <a href="https://www.foodafactoflife.org.uk/">https://www.foodafactoflife.org.uk/</a>

Keep up with the news and quiz on your reading comprehension with MyOn News:

https://readon.myon.co.uk/news/index.html?edition=838

Ideas to boost your reading skills with The Zone:

https://literacytrust.org.uk/family-zone/zone-in/?mc\_cid=383185cec8&mc\_eid=1e0832323d

The University of Wolverhampton are offering a **poetry competition** - deadline is the 12th June. Please see the link for details and where to submit your entries: https://www.staffs.ac.uk/schools-colleges/pdf/poetry-project-2020.pdf

Your English teachers would also be interested to see any entries you make!

The links below will enable you to complete work at home which is in line with what you would normally be studying. Each of the links in the tables contain a lot of resources including notes, tasks and quizzes. Students should work in their exercise books and stick in any relevant print outs. Any problems – any issues, contact the staff or Mr Hall via email.

# Year 7 Week 10 8 June 2020

ONLINE LESSONS  https://www.bbc.co.uk/bitesize/dailylessons https://www.thenational.academy/online-classroom/subjects/#subjects  Science  Classification and Variation Watch this video on Variation completing any activities as you go through; https://www.thenational.academy/year-7/science/variation-year-7-wk4-2 There's some more information to help you on DNA here; https://www.bbc.co.uk/bitesize/topics/zpffr82/articles/zvwbcj6 and variation here; https://www.bbc.co.uk/bitesize/guides/z9gk87h/revision/1 Now have a go at this investigation and answer the questions; https://drive.google.com/file/d/11c0vlxKq5GWAFWs- HAA6Z9yYy_QnGm7l/view?usp=sharing  Watch this video on Natural selection;	
Science  Classification and Variation Watch this video on Variation completing any activities as you go through; <a href="https://www.thenational.academy/year-7/science/variation-year-7-wk4-2">https://www.thenational.academy/year-7/science/variation-year-7-wk4-2</a> There's some more information to help you on DNA here; <a href="https://www.bbc.co.uk/bitesize/topics/zpffr82/articles/zvwbcj6">https://www.bbc.co.uk/bitesize/topics/zpffr82/articles/zvwbcj6</a> and variation here; <a href="https://www.bbc.co.uk/bitesize/guides/z9gk87h/revision/1">https://www.bbc.co.uk/bitesize/guides/z9gk87h/revision/1</a> Now have a go at this investigation and answer the questions; <a href="https://drive.google.com/file/d/11c0vlxKq5GWAFWs-HAA6Z9yYy_QnGm7l/view?usp=sharing">https://drive.google.com/file/d/11c0vlxKq5GWAFWs-HAA6Z9yYy_QnGm7l/view?usp=sharing</a>	
Watch this video on Variation completing any activities as you go through; <a href="https://www.thenational.academy/year-7/science/variation-year-7-wk4-2">https://www.thenational.academy/year-7/science/variation-year-7-wk4-2</a> There's some more information to help you on DNA here; <a href="https://www.bbc.co.uk/bitesize/topics/zpffr82/articles/zvwbcj6">https://www.bbc.co.uk/bitesize/topics/zpffr82/articles/zvwbcj6</a> and variation here; <a href="https://www.bbc.co.uk/bitesize/guides/z9gk87h/revision/1">https://www.bbc.co.uk/bitesize/guides/z9gk87h/revision/1</a> Now have a go at this investigation and answer the questions; <a href="https://drive.google.com/file/d/11c0vlxKq5GWAFWs-HAA6Z9yYy_QnGm7l/view?usp=sharing">https://drive.google.com/file/d/11c0vlxKq5GWAFWs-HAA6Z9yYy_QnGm7l/view?usp=sharing</a>	
https://www.thenational.academy/year-7/science/variation-year-7-wk4-2 There's some more information to help you on DNA here; https://www.bbc.co.uk/bitesize/topics/zpffr82/articles/zvwbcj6 and variation here; https://www.bbc.co.uk/bitesize/guides/z9gk87h/revision/1 Now have a go at this investigation and answer the questions; https://drive.google.com/file/d/11c0vlxKq5GWAFWs-HAA6Z9yYy_QnGm7l/view?usp=sharing	
There's some more information to help you on DNA here; <a href="https://www.bbc.co.uk/bitesize/topics/zpffr82/articles/zvwbcj6">https://www.bbc.co.uk/bitesize/topics/zpffr82/articles/zvwbcj6</a> and variation here; <a href="https://www.bbc.co.uk/bitesize/guides/z9gk87h/revision/1">https://www.bbc.co.uk/bitesize/guides/z9gk87h/revision/1</a> Now have a go at this investigation and answer the questions; <a href="https://drive.google.com/file/d/11c0vlxKq5GWAFWs-HAA6Z9yYy_QnGm7l/view?usp=sharing">https://drive.google.com/file/d/11c0vlxKq5GWAFWs-HAA6Z9yYy_QnGm7l/view?usp=sharing</a>	
https://www.bbc.co.uk/bitesize/topics/zpffr82/articles/zvwbcj6 and variation here; https://www.bbc.co.uk/bitesize/guides/z9gk87h/revision/1 Now have a go at this investigation and answer the questions; https://drive.google.com/file/d/11c0vlxKq5GWAFWs- HAA6Z9yYy_QnGm7l/view?usp=sharing	
and variation here; <a href="https://www.bbc.co.uk/bitesize/guides/z9gk87h/revision/1">https://www.bbc.co.uk/bitesize/guides/z9gk87h/revision/1</a> <a href="https://www.bbc.co.uk/bitesize/guides/z9gk87h/revision/">https://www.bbc.co.uk/bitesize/guides/z9gk87h/revision/</a> <a href="https://www.bbc.co.uk/bitesize/guides/z9gk87h/revision/">https://www.bbc.co.uk/bitesize/guides/z9gk87h/revision/</a> <a href="https://www.bbc.co.uk/bitesize/guides/z9gk87h/revision/">https://www.bbc.co.uk/bitesize/guides/z9gk87h/revision/</a> <a href="https://www.bbc.co.uk/bitesize/guides/z9gk87h/revision/">https://www.bbc.co.uk/bitesize/guides/z9gk87h/revision/</a> <a href="https://www.bbc.co.uk/bitesize/guides/z9gk87h/revision/">https://www.bbc.co.uk/bitesize/guides/z9gk87h/revision/</a> <a href="https://www.bbc.co.uk/bitesize/guides/z9gk87h/revision/">https://www.bbc.co.uk/bitesize/guides/z9gk87h/revi</a>	
https://www.bbc.co.uk/bitesize/guides/z9gk87h/revision/1 Now have a go at this investigation and answer the questions; https://drive.google.com/file/d/11c0vlxKq5GWAFWs- HAA6Z9yYy QnGm7l/view?usp=sharing	
Now have a go at this investigation and answer the questions; <a href="https://drive.google.com/file/d/11c0vlxKq5GWAFWs-">https://drive.google.com/file/d/11c0vlxKq5GWAFWs-</a> HAA6Z9yYy QnGm7l/view?usp=sharing	
https://drive.google.com/file/d/11c0vlxKq5GWAFWs- HAA6Z9yYy_QnGm7l/view?usp=sharing	
HAA6Z9yYy QnGm7l/view?usp=sharing	
Watch this video on Natural selection:	
https://www.thenational.academy/year-7/science/natural-selection-year-7	-wk4-3
There's some more information and a quiz here;	
https://www.bbc.co.uk/bitesize/topics/zpffr82/articles/z7hj2nb	
Now have a go at this activity (it's a fun way to demonstrate how characteri	stics
may be useful in certain environments. Remember the variations are norma	
caused by sexual reproduction or mutations in the DNA);	
https://drive.google.com/file/d/1qyyQS3KG5NCcxVGJfLRauXCzfu0IXi1N/vie	w?usp=s
haring	
Maths Students have been set specific lessons to complete based on the topics the	y would
have been covering in the academy. Students should log in to mymaths.co.u	ık using
the Academy login details;	
Academy Login: madeleyacademy	
Academy password: heptagon	
Students will then use their personal login details, which they have all been	•
to access the work they have been set each week. Staff can monitor their pr	ogress
on this. Any issues with personal login details please contact Miss Kelly (Hea	id of
Mathematics) Email; <a href="mailto:nkelly@madeleyacademy.com">nkelly@madeleyacademy.com</a>	
English Watch the following clips ( <a href="https://www.youtube.com/watch?v=JwhouCNq-">https://www.youtube.com/watch?v=JwhouCNq-</a>	
<u>Fc</u> and <u>https://www.youtube.com/watch?v=JmkgAWAGtbE</u> ).	
Use the internet and other sources to produce a poster/leaflet which covers	the
following:	
- What is poetry and what is its purpose?	
- What is 'pop culture'?	
- Definitions and/or examples from poetry of the following techniques: met	•
personification, simile, alliteration, concrete/shape poetry, rhyme (couplet,	end,
internal, slant – revise and cement)	
<b>EXTENSION:</b> Find or write your own poem which contains elements contain	ed in
your poster.	
Geography Use Bitesize KS3 Geography	
https://www.bbc.co.uk/bitesize/guides/zgycwmn/revision/1	
<ol> <li>List the Physical and Human causes of flooding</li> </ol>	

	T
	2. <u>Boscastle Flood</u> Watch the video: https://www.youtube.com/watch?v=8m5CO1KlDgU
	Bitesize <a href="https://www.bbc.co.uk/bitesize/guides/zgycwmn/revision/3">https://www.bbc.co.uk/bitesize/guides/zgycwmn/revision/3</a>
	Research the Boscastle Flood 2004: Complete the tasks and answer the
	· ·
	following questions
	(1)Draw a sketch map to locate Boscastle.
	(2)Describe the village of Boscastle.
	(3)When did the flood occur?
	(4)What caused the flood? – describe all the causes.
	(5)Describe the effects. Include facts and figures.
	(6)What flood management strataegies have been put in place since.
	Write a summary of the Boscastle Flood (no more than 1 page).
History	https://drive.google.com/open?id=1M3YoKz-5eSipIUaECD3ePxWvxmSjtTn6
	Click on the link to onen the English Civil War work healtlet. This lesson feeting on
	Click on the link to open the English Civil War work booklet. This lesson focuses on the causes of the English Civil War and the background. You will have to download
	the document (click the arrow that points down in the top right) or save the
	document on your computer. You can then complete the work.
French	Bonjour year 7! Follow the link below to find the week 10 work.
	https://drive.google.com/drive/folders/1HDnmaJno1nw297IOk6MPafRFQBToVH64
	?usp=sharing
	https://www.duolingo.com/
	https://linguacuisine.com/
DT	Research the Memphis design movement on the internet.
	Name three specific designers linked to the movement and using notes and
	diagrams describe a famous product that each of the three is known for designing.
	See slide three on the link below for a collage of Memphis products.
	https://dvivo.google.com/file/d/1lielpegg221IDItddCVCgaiv.com/comig-7e/view2ven
	https://drive.google.com/file/d/1lioIpegg33UDJtddSV6miwemXg9migZo/view?usp=
	sharing
Music	Visit <a href="https://www.incredibox.com/">https://www.incredibox.com/</a> (available as a web player or as an app) and
	have a go at creating your own track
Perf Arts	A Career in Performing Arts 4
	Did you know there are many different jobs in performing arts which do not need
	you to perform? These are jobs which support the performers, and the production
	of the show or concert. Over the next few weeks, explore just some of the job roles
	which help bring productions to life.
	This week discover: The Role of a Production Assistant.
	Read the information at: <a href="https://www.bbc.co.uk/bitesize/articles/zjwh8xs">https://www.bbc.co.uk/bitesize/articles/zjwh8xs</a>
	Can you find out the production assistants name and where she works; what
	activities does she have to do in her job role; what skills does she use in her job role; what subjects studied at school does she use as a production assistant; what might
	her salary be?
1	The surary see

	Create a poster or fact file to help younger students understand more about the role of a production assistant. Include at least three important facts about the job role.
PE	The tennis clips for the next block of home learning contain our very own Mr  Darlington direct from his back garden – can you beat his scores?  Email Mr Darlington at <a href="mailto:jdarlington@madeleyacademy.com">jdarlington@madeleyacademy.com</a> with your score and the winner will get a shout out on his next skills upload. You can earn plus points / merits and even postcards home for emailing in your results!
	Tennis Forehand - <a href="https://youtu.be/1D-OdF2UAiE">https://youtu.be/1D-OdF2UAiE</a> Cricket  Batting - <a href="https://www.youtube.com/watch?v=SZX">https://www.youtube.com/watch?v=SZX</a> v2HOH2o
Art	Please feel free to email me photos of your work at <a href="mailto:sllewellyn@madeleyacademy.com">sllewellyn@madeleyacademy.com</a>
	Expressionism refers to art in which the image of reality is distorted in order to make it expressive of the artist's inner feelings or ideas. The artist might use colour to express how they are feeling or change how something looks to express how it makes them feel.  Some examples of expressionist artists are; Franz Marc, Paul Klee and Wassily Kandinsky.
	We are going to focus on the work of Franz Marc, have a look at his work on the internet. Especially his paintings of animals.
	Activity — Draw your favourite animal, use the colours how Franz Marc used them, to express the mood or traits of the animal. You could use pencil crayon, felt tip, pastel or coloured paper to apply colour to your drawing. Franz Marc used colours to express specific things, Blue was associated with masculine, yellow with feminine. Red was used to express energy. If you draw a cat, calm and sleeping, you might use different colours to if the cat was running or hunting. Think about how colour expresses what the animal is doing. Describe why you chose to use certain colours in your drawing.
Enterprise	Use the online textbook – you can download it to your computer (see top right) but don't print it. Paste the link into the search bar. <a href="https://bep.education/wp-content/uploads/2018/03/Your-Money-Matters.pdf">https://bep.education/wp-content/uploads/2018/03/Your-Money-Matters.pdf</a> Budgeting: read and make notes in your exercise book about pages 46 to 47. Complete the Activity and Questions on P47.
ICT	The Inspiring Digital Enterprise Award, known as iDEA, is an international programme that helps you develop and demonstrate your digital, enterprise and employability skills for free. Students work towards badges. iDEA badges are short interactive online modules, created in consultation with industry experts. https://idea.org.uk/x/MA_Yr7
	https://idea.org.uk/ (Work towards Bronze award)

# Year 7 Week 11 15 June 2020

ONLINE	https://www.bbc.co.uk/bitosize/doiblescons
	https://www.bbc.co.uk/bitesize/dailylessons
LESSONS	https://www.thenational.academy/online-classroom/subjects/#subjects
Caionas	Aside and Allieli
Science	Acids and Alkali
	Watch this lesson on Acids and alkalis completing activities as you go through;
	https://www.thenational.academy/year-7/science/acids-and-alkalis-year-7-wk5-
	<u>1#slide-1</u>
	There's some more information to help you here;
	https://www.bbc.co.uk/bitesize/guides/zyn3b9q/revision/1
	If you have an adult with you, have a go at this investigation;
	https://drive.google.com/file/d/1AjGZ4o9Ks2OMXXfF_MAx5v2UzWXlSHFc/view?us
	<u>p=sharing</u>
	Then finish by completing this worksheet;
	https://drive.google.com/file/d/1U5HT3cxwKhDSh0Gm5hvsPECS5PmmhxJp/view?u
	sp=sharing
Maths	Students have been set specific lessons to complete based on the topics they would
	have been covering in the academy. Students should log in to mymaths.co.uk using
	the Academy login details;
	Academy Login: madeleyacademy
	Academy password: heptagon
	Students will then use their personal login details, which they have all been given,
	to access the work they have been set each week. Staff can monitor their progress
	on this. Any issues with personal login details please contact Miss Kelly (Head of
	Mathematics) Email; <a href="mailto:nkelly@madeleyacademy.com">nkelly@madeleyacademy.com</a>
English	Read and make notes on rhythm and form in poetry from the following
	links: <a href="https://www.bbc.co.uk/bitesize/topics/zmbj382/articles/zmpxbdm">https://www.bbc.co.uk/bitesize/topics/zmbj382/articles/zmpxbdm</a>
	and <a href="https://www.bbc.co.uk/bitesize/topics/zmbj382/articles/zhyp47h">https://www.bbc.co.uk/bitesize/topics/zmbj382/articles/zhyp47h</a> .
	Create a glossary of the following new poetic terms: colour symbolism, irregular and
	regular form in poetry, stanza, context. Create a quiz, including answers, clues and
	or flash cards to help you learn and revise all the definitions so far - you might want
	to test your family!
	<b>EXTENSION</b> : Look up the lyrics of Taylor Swift's song, 'Red'. Explain whether you
	think this is <b>poetry</b> . Find and note down examples of as many of the techniques you
	have learned so far. What impression is her use of these techniques giving her
	audience?
Geography	Bangladesh Floods 2007
	Watch the video: <a href="https://www.youtube.com/watch?v=y9hw1V8YrFc">https://www.youtube.com/watch?v=y9hw1V8YrFc</a>
	Bitesize <a href="https://www.bbc.co.uk/bitesize/guides/zgycwmn/revision/4">https://www.bbc.co.uk/bitesize/guides/zgycwmn/revision/4</a>
	Research the 2007 floods in Bangladesh.
	Task: Complete a newspaper report about the floods – set it out like a newspaper
	page: newspaper name; date; headline; main story; side story; image(s) (there are
	templates on the internet). Include information about the causes and effects.
History	https://drive.google.com/open?id=1ohhvWn0Bba0RNPVFC8LGiQbv6-GQ06XQ

	This week's work continues to look at the English Civil and focuses on the main
	battles of the war. You will have to download the document (click the arrow that
	points down in the top right) or save the document on your computer. You can then
	complete the work
French	Bonjour year 7! Follow the link below to find the week 11 work.
	https://drive.google.com/drive/folders/1HDnmaJno1nw297IOk6MPafRFQBToVH64
	?usp=sharing
DT	Complete the design task on the link below.
	Read through the expectations on slide 2 and look at the example provided on slide
	5 to base your response upon.
	This task will take you two full lessons to complete.
	https://drive.google.com/file/d/1liolpegg33UDJtddSV6miwemXg9migZo/view?usp=
	sharing
84	VC 21 by the Mark Mark Mark Mark Mark Mark Mark Mark
Music	Visit <a href="https://www.incredibox.com/">https://www.incredibox.com/</a> (available as a web player or as an app) and
	have a go at creating a different track. Can you perform your own beatbox rhythm in time with it?
Perf Arts	A Career in Performing Arts 5
PerrAits	This week: The Role of a Wardrobe Technician
	Watch the video. <a href="https://www.bbc.co.uk/bitesize/articles/znmxrj6">https://www.bbc.co.uk/bitesize/articles/znmxrj6</a>
	water the video. https://www.bbc.co.dk/bitesize/articles/ziiiiixijo
	Can you discover the wardrobe technician's name, age and where she works; what
	did she want to be when she was younger; why didn't she go to university straight
	away; what activities does she do in her job role; why is it important she works well
	with others in a team; what does she love about her job?
	<b>,</b>
	Now go on to use your notes to create a poster or fact file to help younger students
	understand more about the role of a wardrobe technician. Include at least 3 key
	facts.
PE	Look back at last week – can you beat Mr Darlington?
	Tennis
	Backhand - <a href="https://youtu.be/1UT2wUBqxNI">https://youtu.be/1UT2wUBqxNI</a>
	Cricket
	Bowling - https://www.youtube.com/watch?v=ceg-9Y_0dfk
Aust	Have a last at Massity Kandingly Astandards a sisting a coline. He would bright
Art	Have a look at Wassily Kandinsky's landscape paintings online. He used bright
	colours to express how that place made him feel.
	Activity –
	Draw a view that you know well. It could be a room in your house, your garden,
	your street or a view through your window.
	Use colour to express how that place feels. Is it relaxing, fun, noisy? You can apply
	colour to your work using pencil crayon, felt tip, pastel, paint or coloured paper.
	puper.
	Explain why you used those colours to express how the place you have drawn feels
	to you.
Enterprise	Use the online textbook – you can download it to your computer (see top right) but
	don't print it. Paste the link into the search bar. https://bep.education/wp-
	content/uploads/2018/03/Your-Money-Matters.pdf

	<b>Know your Rights</b> : read and make notes in your exercise book about pages 48 to 52. Complete the Activity and Case Study on P49, then complete the tasks across P50 to P52.
ICT	Carry on working to achieve the <b>Inspiring Digital Enterprise Award</b> <a href="https://idea.org.uk/">https://idea.org.uk/</a> (Work towards Bronze award)


# Year 7 Week 12 22 June 2020

ONLINE	https://www.bbc.co.uk/bitesize/dailylessons
LESSONS	https://www.thenational.academy/online-classroom/subjects/#subjects
LESSONS	ittps://www.thenational.academy/online-classroom/subjects/#subjects
Science	Cunnel
Science	Speed
	Watch this lesson on Speed completing any activities as you go through;
	https://www.thenational.academy/year-7/science/speed-year-7-wk6-3
	If you can, have a go at this speed investigation, you will need a tape measure and a
	stopwatch/timer;
	https://drive.google.com/file/d/1r4iwrjMXVeibJsYw4S7Rskhp4oDDgIQ1/view?usp=
	sharing
	Now have a go at completing this lesson;
	https://www.thenational.academy/year-7/science/distance-time-graphs-year-7-
	wk6-4
	Consolidate your learning by completing this worksheet;
	https://drive.google.com/file/d/1NjmRtbMrPWGcVVv-
	26wMI5KEwbGhFXtb/view?usp=sharing
	ZOWINISKE WOOTH ALD/ VIEW: USP-SHATTING
Maths	NEW Mathswatch
IVIACIIS	INL VV IVIALIISWALCII
	Students have now received log in details and guidance on how to access
	Mathswatch. The details were in the letter in the pack delivered to your home.
	iviatiiswatcii. The details were in the letter in the pack delivered to your nome.
	When students leg in to their Mathewatch account they will find tasks, set by their
	When students log in to their Mathswatch account they will find tasks, set by their
	class teacher, to complete. Accompanying each task is a video, which will support
	students, develop knowledge to complete the tasks.
	Staff will continue monitor their progress on set tasks. Any issues with personal
	login details please contact Miss Kelly (Head of Mathematics) Email;
	nkelly@madeleyacademy.com
English	Read and make notes on identifying
	form: <a href="https://www.bbc.co.uk/bitesize/topics/zmbj382/articles/zn3skmn">https://www.bbc.co.uk/bitesize/topics/zmbj382/articles/zn3skmn</a>
	Then visit the following page and listen and read through the poems and interviews
	with the poets. <a href="https://childrens.poetryarchive.org/explore/">https://childrens.poetryarchive.org/explore/</a>
	Pick your favourite two poems and have a go at comparing them (what similarities
	in ideas do they have? Any differences? Try and think about voice and point of view,
	as well as how they make you feel too! Pick one of the poems and identify the
	features you have revised or try and learn the poem off by heart to perform to
	someone at home
	someone de nome

Decears the recent fleeding along the Diver Covern in Chrowchum, and Ironhridge
Research the recent flooding along the River Severn in Shrewsbury and Ironbridge in Feb/March 2020.
Produce a poster with information and pictures about the floods.
https://drive.google.com/open?id=10J6iZ5gXyFTvwXOTJ23LcNghD3HDhf
The last lesson on the English Civil War focuses on Oliver Cromwell and the impacts of the war. The last task on this document is for you to complete a poster to summarise what you have learnt about the English Civil War. If you have access to email, could all students please send you poster to your teacher to show what you have learnt about this topic eg. hwarburton@madeleyacademy.com You will have to download the document (click the arrow that points down in the top right) or save the document on your computer. You can then complete the work
Bonjour year 7! Follow the link below to find the week 12 work. <a href="https://drive.google.com/drive/folders/1HDnmaJno1nw297lOk6MPafRFQBToVH64">https://drive.google.com/drive/folders/1HDnmaJno1nw297lOk6MPafRFQBToVH64</a> ?usp=sharing
Complete creative task started last week – design four lamps using the Memphis design movement as inspiration.
https://drive.google.com/file/d/1liolpegg33UDJtddSV6miwemXg9migZo/view?usp=sharing
Visit <a href="https://www.incredibox.com/">https://www.incredibox.com/</a> (available as a web player or as an app) and have a go at creating a different track. Can you come up with your own rap / melody line to perform along with it?
A Career in Performing Arts 6 This week: The Role of a Props Maker Read the information. <a href="https://www.bbc.co.uk/bitesize/articles/zr8fjhv">https://www.bbc.co.uk/bitesize/articles/zr8fjhv</a> Can you find the props maker name, age and job title; why does he love his job; what activities does he do in his job; what skills does a props maker need; what subjects studied at school do you still use today in your job; what are his top tips for success?  Now create a poster or fact file to help younger students understand more about the role of a props maker. Include at least three key facts.
Look back at week 10 – can you beat Mr Darlington?  Tennis  Rallys - https://youtu.be/LqDz9JNBIjE  Cricket  Fielding - https://www.youtube.com/watch?v=e7Ir3r6Gulw
Look at Marc Chagall's paintings. He was inspired by the circus and visited them often. He produced a number of paintings about circuses and the performers.  Activity —  What places inspire you? Think of a place that you have visited or would like to visit
what places inspire you? Think of a place that you have visited or would like to visit. It could be the theatre, a ship, a beach, woodland, a sporting stadium or event, a shop anywhere, but it must be a view of a place that makes you feel inspired and content.  Draw a picture of this place and use colour to express how that place makes you feel. You can apply colour to your work using pencil crayon, felt tip, pastel, paint or

	Explain why you used those colours to express how the place you have drawn feels
	to you.
Enterprise	Use the online textbook – you can download it to your computer (see top right) but
	don't print it. Paste the link into the search bar. https://bep.education/wp-
	content/uploads/2018/03/Your-Money-Matters.pdf
	<b>Borrowing</b> : read and make notes in your exercise book about pages 53 to 55.
	Complete the Activity and Questions on P55.
ICT	Carry on working to achieve the Inspiring Digital Enterprise Award – Have you
	achieved the Bronze Award yet? See if you can achieve the Silver.
	https://idea.org.uk/ (Work towards Bronze/Silver award)

# Work from previous weeks



# YEAR 7 WORKING FROM HOME #3

We understand it is different and difficult to work at home however, it is important that you try your best to keep on top of your studies.

You should be aiming for around <u>3 hours work each day</u>. Any issues, please email your personal tutor or subject teacher.

If you need any help and support, please contact your Year Manager Mr Hall rhall@madeleyacademy.com

## 2 Excellent Resources to help you:

### **BBC BITESIZE DAILY LESSONS OAK ACADEMY ONLINE LESSONS** BBC Bitesize is broadcasting daily lessons The National Oak Academy has lessons and and these would be really useful to take resources for each Year Group on specific part in. Daily lessons and podcasts for all subjects: ages on lots of subjects. These are also on https://www.thenational.academy/online-BBC iplayer and available on the red button classroom/subjects/#subjects on your TV. https://www.bbc.co.uk/bitesize/dailylessons BBC Bitesize Daily Lesson Schedule available https://www.bbc.co.uk/bitesize/articles/znb nscw?dm i=3YNL,14FJQ,2M6RHG,3Y9FW,1

The links below will enable you to complete work at home which is in line with what you would normally be studying. Each of the links in the tables contain a lot of resources including notes, tasks and quizzes. Students should work in their exercise books and stick in any relevant print outs. Any problems – any issues, contact the staff via email.

**Keep fit** by following Joe Wicks on Youtube **"The Body Coach"** <a href="https://www.youtube.com/channel/UCAxW1XT0iEJo0TYIRfn6rYQ">https://www.youtube.com/channel/UCAxW1XT0iEJo0TYIRfn6rYQ</a>

and T&W Aspirations classes - see PE below



# Year 7 Week 7 11 May 2020

CALLINIE	Large H. Large Lifetime of High State of Large Large Control of the Control of Control o
ONLINE	https://www.bbc.co.uk/bitesize/dailylessons
LESSONS	https://www.thenational.academy/online-classroom/subjects/#subjects
Science	Lesson title – Food Chains
	Complete the lesson on Food chains. Work through each activity watching the video
	and completing the tasks.
	· -
	https://www.thenational.academy/year-7/science/food-chains-year-7-wk1-1/#
	Check your knowledge by working through the bitesize activities on Food chains;
	https://www.bbc.co.uk/bitesize/guides/zq4wjxs/revision/1
	Consolidation activity;
	Complete this worksheet;
	https://drive.google.com/file/d/185jRPvjqabOucd1R4TtWC4J_VqzKuSVw/view?usp
	=sharing
	Finish off by drawing a full food web using the species and information on this
	worksheet;
	https://drive.google.com/file/d/1KQisLeI-ebA9ncOV2QMwjVakX6-
	Hfx58/view?usp=sharing
Maths	Students have been set specific lessons to complete based on the topics they would
	have been covering in the academy. Students should log in to mymaths.co.uk using
	the Academy login details;
	Academy Login: madeleyacademy
	Academy password: heptagon
	Students will then use their personal login details, which they have all been given,
	to access the work they have been set each week. Staff can monitor their progress
	on this. Any issues with personal login details please contact Miss Kelly (Head of
	Mathematics) Email;
	nkelly@madeleyacademy.com
English	Read and make notes about how to write a <b>formal letter</b> (watch video and
	complete quiz too):
	https://www.bbc.co.uk/bitesize/topics/zv7fqp3/articles/zkq8hbk
	What is the difference between a <b>formal</b> and an <b>informal</b> letter? Research and
	explain the difference.
	Write a list of people who you would write a <b>formal</b> letter to, and who you may
	write an <b>informal</b> letter to.
	Write a letter to your headteacher asking for the school to purchase more modern
	<b>technology to use in the classroom.</b> (Plan first – you need to think of what can be
	used and how it will benefit students and teachers)
Geography	Find out about the 'Water Cycle'.
3000.00119	https://www.bbc.co.uk/bitesize/guides/z9nwtv4/revision/8
	https://www.bbc.co.uk/bitesize/guides/zxn9v4j/revision/1
	https://www.youtube.com/watch?v=ymu8bkhWeRw
	1. Draw a large labelled diagram of the water cycle.
	2. Define the terms in the water cycle: precipitation, interception, surface
	runoff, percolation, groundwater flow, transpiration, evaporation,
	condensation.
	Conscioution

	Write a description of what happens in the water cycle – start with <b>precipitation.</b> Remember SPAG.
History	https://drive.google.com/open?id=13e_rlSDngHAjCREFrUQXqkBTT2xEKMNd
	Click on the link above to open the <b>Tudor</b> work booklet. You will have to download the document (click the arrow that points down in the top right) or save the document on your computer. You can then complete the work.
	Some students may have completed the first few tasks, if you have, scroll down as there are lots of different tasks to complete on this document.
French	Please follow the link below and complete the activities in the 'week 7' folder.  https://drive.google.com/open?id=1JfWQtm-L8zlp9oUNlqd-74oLluU2-I77
DT	Research metals and alloys Give the definitions of ferrous, non-ferrous and alloy metals, list 4 of each one and use images to show their appearance and describe the properties, giving advantages and disadvantages and uses of them.
	Research how iron is obtained from the ground, use diagrams and a written step by step plan from getting it out the ground to conversion into 'pig iron'.
Music	Visit <a href="https://www.classicsforkids.com/games.html">https://www.classicsforkids.com/games.html</a> and explore the instruments of the orchestra. Make an A4 poster showing these instruments.
Perf Arts	A Career in Performing Arts 1  Explore different job roles over the following weeks. This week: The Role of a  Dancer and Choreographer. Watch the video and read the information at: <a href="https://www.bbc.co.uk/bitesize/articles/zrbp47h">https://www.bbc.co.uk/bitesize/articles/zrbp47h</a>
	Can you find out the dancers name, age and job title; what she does in her job role; why a warmup is so important in a dance class; how has understanding business helped her to be successful in her job role; why does she love dance so much?
	Create a poster or fact file to help younger students understand more about the role of a professional dancer. Include at least three important facts about the job role.
PE	Youtube PE with Joe Wicks Yoga for teens <a href="https://www.youtube.com/watch?v=7kgZnJqzNaU">https://www.youtube.com/watch?v=7kgZnJqzNaU</a> Renegade Tik Tok tutorial <a href="https://www.youtube.com/watch?v=Yr20DDoelxs">https://www.youtube.com/watch?v=Yr20DDoelxs</a>
Art	Research the artwork of <b>Friedensreich Hundertwasser</b> .  Produce a page including information about the artist and his work. What media does he use? What is his style? Do you like his work? Include examples of his work.
Enterprise	Use the online textbook – you can download it to your computer (see top right) but don't print it. Paste the link into the search bar. <a href="https://bep.education/wp-content/uploads/2018/03/Your-Money-Matters.pdf">https://bep.education/wp-content/uploads/2018/03/Your-Money-Matters.pdf</a> Spending: read and make notes in your exercise book about pages 33 to 36.  Complete the Activities on P36 and 37.
ICT	The Inspiring Digital Enterprise Award, known as iDEA, is an international programme that helps you develop and demonstrate your digital, enterprise and employability skills for free. Students work towards badges. iDEA badges are short interactive online modules, created in consultation with industry experts. https://idea.org.uk/x/MA_Yr7
	https://idea.org.uk/ (Work towards Bronze award)

Hospitality	Access the Food fact for life website by following this link
& Catering	https://www.foodafactoflife.org.uk/11-14-years/activity-packs/bnf-healthy-eating-
	week-2019/drink-plenty/
	Scroll down to the ' <b>Keep Active</b> ' heading. Find out about the importance of drinking
	plenty of fluid by completing activity 5.

# Year 7 Week 8 18 May 2020

ONLINE	https://www.bbc.co.uk/bitesize/dailylessons
LESSONS	https://www.thenational.academy/online-classroom/subjects/#subjects
Science	Lesson title – <b>Solids, liquids and gases</b> Read through the BBC bitesize notes (ALL 4 PAGES) on how the atoms are arranged in solids, liquids and gases. <a href="https://www.bbc.co.uk/bitesize/guides/z2wmxnb/revision/1">https://www.bbc.co.uk/bitesize/guides/z2wmxnb/revision/1</a> Then using this information answer the work sheet named Solid, liquid and gas. <a href="https://drive.google.com/file/d/1R808yLzTnqpTQp3fDnUxd8gz-lz4uvUj/view?usp=sharing">https://drive.google.com/file/d/1R808yLzTnqpTQp3fDnUxd8gz-lz4uvUj/view?usp=sharing</a> Now you have refreshed your knowledge on solids, liquids and gases complete the activities on the differences between chemical and physical changes. Note that the video has a section at the end revising last weeks activity on food chains and
	webs. <a href="https://www.thenational.academy/year-7/science/physical-and-chemical-changes-year-7-wk2-4">https://www.thenational.academy/year-7/science/physical-and-chemical-changes-year-7-wk2-4</a> If you have a parent/adult with you, have a go at some simple investigations you can do at home; <a href="https://drive.google.com/file/d/1Nvs2MlufD-YA7hNF3NU230m24H85Tbdf/view?usp=sharing">https://drive.google.com/file/d/1Nvs2MlufD-YA7hNF3NU230m24H85Tbdf/view?usp=sharing</a>
Maths	Students have been set specific lessons to complete based on the topics they would have been covering in the academy. Students should log in to mymaths.co.uk using the Academy login details;
	Academy Login: madeleyacademy Academy password: heptagon
	Students will then use their personal login details, which they have all been given, to access the work they have been set each week. Staff can monitor their progress on this. Any issues with personal login details please contact Miss Kelly (Head of Mathematics) Email; nkelly@madeleyacademy.com
English	Read and make notes about <b>how to write a review</b> (watch video and complete quiz too): <a href="https://www.bbc.co.uk/bitesize/guides/zgr2xnb/revision/1">https://www.bbc.co.uk/bitesize/guides/zgr2xnb/revision/1</a>
	Where may you <b>find</b> reviews? What <b>products</b> and other things can be reviewed? Make a list. What type of <b>topics</b> do you discuss in a review of a product? Research some reviews and explain.
	Design a piece of technology that would be beneficial to someone during lockdown (consider a target audience – the elderly, parents, teenagers.) Then

	write a review as if you have used this product. You should think of the pros and
	cons of the product – you can completely make it up!
	(Extension: storyboard an advert for your product and include a script alongside
	using AFOREST features to persuade)
Geography	Find out about <b>the River Severn</b> – produce a fact sheet about it – include source
	(where does it start); mouth (where does it flow into the sea); length; towns on
	the river; uses.
	Watch the video 'The course of the River Severn'.
	https://www.youtube.com/watch?v=1TwaEjAei4M
	Write three paragraphs (Upper-Middle-Lower Course) to describe how the river
	changes from it's source to it's mouth as it flows to the sea.
History	https://drive.google.com/open?id=1uJ07c5IBN_8U4V_rBvMPk_Ts-EUuUJJD
	This week's tasks are on <b>Mary Tudor</b> , commonly known as Bloody Mary. Again,
	you will have to download (click the arrow that points down in the top right) or
	save the document to your computer to complete it.
French	Please follow the link below and complete the activities in the 'week 8' folder.
	https://drive.google.com/open?id=1JfWQtm-L8zIp9oUNlqd-74oLluU2-I77
DT	Research different techniques for applying surface finishes to metal, explain the
	following application techniques, using images; galvanisation, dip coating,
	anodising and painting.
Music	Visit <a href="https://www.classicsforkids.com/games.html">https://www.classicsforkids.com/games.html</a> and play the note names game
Perf Arts	A Career in Performing Arts 2
1 011 7 11 05	This week: The Role of an Actor.
	Watch the video. https://www.bbc.co.uk/bitesize/articles/z6yg2sg
	water the video. https://www.bbc.co.uk/bitesize/articles/zoygzsg
	Can you discover the actors name, age and job title; why he enjoyed acting at
	school; the school subjects which have helped him to become an actor; what his
	working hours are; what activities he needs to do to be a good actor; tips for
	success?
	Now go on to use your notes to create a poster or fact file to help younger
	students understand more about the role of a professional actor. Include at least 3
	key facts.
PE	Youtube PE with Joe Wicks
r L	Just Dance <a href="https://www.youtube.com/watch?v=gCzgc">https://www.youtube.com/watch?v=gCzgc</a> RelBA
	Plank Tik Tok challenge <a href="https://www.youtube.com/watch?v=8fm72UUAXFo">https://www.youtube.com/watch?v=8fm72UUAXFo</a>
Art	
AIT	Draw your own landscape in the styles of <b>Friedensreich Hundertwasser</b> . You
	might use a photo of a building that you have seen, or a famous landmark. Or you
	could draw your house in his style.
	http://www.juliastubbs.co.uk/ks3/year-7-domes-and-cones-design-2014/domes-
	and-cones-design-01.html This website link will give you some ideas of how
	students have approached this task.
	Use pattern and bright colour to add detail to your landscape.
Enterprise	Use the online textbook – you can download it to your computer (see top right)
	but don't print it. Paste the link into the search bar.
	https://bep.education/wp-content/uploads/2018/03/Your-Money-Matters.pdf
	<b>Budgeting</b> : read and make notes in your exercise book about pages 38 to 43.
	Complete the Case Study on P42 and the Questions on P43.
ICT	Carry on working to achieve the Inspiring Digital Enterprise Award
	https://idea.org.uk/ (Work towards Bronze award)
Hospitality &	Following the same link as week 7, scroll down to the heading 'Finding out and
Catering	exploring'. Watch the videos and complete activities 1 and 2

# 


Reading Resources for Year 7	Help the World Food Programme
https://literacytrust.org.uk/family-zone/9-	
12/	https://freerice.com/ - students make a difference by practicing their maths, chemistry, anatomy,
Reading	geography, foreign language, vocabulary, grammar,
Challenges: https://literacytrust.org.uk/fa	humanities. "For each answer they get right, 10
mily-zone/9-12/online-reading-challenges-	grains of rice is donated through the World Food
video-rewards/	Programme to help end hunger."
Telford and Wrekin Library's Online	A National Writing Competition
Books/ Libby App:	https://www.walterscottprize.co.uk/young-walter-
https://www.telford.gov.uk/info/20407/di	scott-prize/how-to-enter/
gital library/667/ebooks and eaudio cata	
logue	
Virtual Tours & Webcams at Edinburgh	Emotional wellbeing lesson -
<b>Zoo</b> – they have Pandas!	https://www.bbc.co.uk/teach/growth-mindset-and-
https://www.edinburghzoo.org.uk/webca	wellbeing-lesson/z4g4382
<u>ms/</u>	
	Worried and anxious about the lockdown?
Build your own computer games	https://youngminds.org.uk/?gclid=EAlalQobChMl1t
https://www.kodugamelab.com/ - Build	WR45ah6QIVTe3tCh3JMAGpEAAYASAAEgKsffD_Bw
Games. Play Games. Share Games	<u>E</u>
Medical Mavericks Live assemblies -	Get Cooking – 10 easy recipes
https://www.facebook.com/MedicalMaver	https://www.bbc.co.uk/food/collections/10_easy_r
icks/videos/263561504650346/	ecipes for kids
Music Fun Activities	Science Fun Ideas
https://www.games.co.uk/games/music	https://www.stem.org.uk/home-
https://learningmusic.ableton.com/	learning#educational-family-activities
https://www.incredibox.com/	British science week booklet
	https://www.britishscienceweek.org/app/uploads/2
	020/01/BSA BSW secondary 1119v13.pdf
Art Activities	How its made
https://artprof.org/art-dares/ https://pallant.org.uk/learn-with-	Youtube page for 'How it's Made'
L DITIDS://Dallant Org HK/Jearn-With-	
	Browse through the 'How it's Made' Youtube
us/creative-activities-at-home/	Browse through the 'How it's Made' Youtube Channel.
	Browse through the 'How it's Made' Youtube Channel. <a href="https://www.youtube.com/channel/UCWBkudOTaV">https://www.youtube.com/channel/UCWBkudOTaV</a>
us/creative-activities-at-home/ https://www.tate.org.uk/kids/make	Browse through the 'How it's Made' Youtube Channel.
us/creative-activities-at-home/ https://www.tate.org.uk/kids/make  Lots of quizzes	Browse through the 'How it's Made' Youtube Channel. <a href="https://www.youtube.com/channel/UCWBkudOTaVbvkCBc0pyZFMA/videos">https://www.youtube.com/channel/UCWBkudOTaVbvkCBc0pyZFMA/videos</a>
us/creative-activities-at-home/ https://www.tate.org.uk/kids/make	Browse through the 'How it's Made' Youtube Channel. https://www.youtube.com/channel/UCWBkudOTaV bvkCBcOpyZFMA/videos  Listen to this thought provoking story
us/creative-activities-at-home/ https://www.tate.org.uk/kids/make  Lots of quizzes www.funquizzes.uk	Browse through the 'How it's Made' Youtube Channel. <a href="https://www.youtube.com/channel/UCWBkudOTaVbvkCBc0pyZFMA/videos">https://www.youtube.com/channel/UCWBkudOTaVbvkCBc0pyZFMA/videos</a>
us/creative-activities-at-home/ https://www.tate.org.uk/kids/make  Lots of quizzes www.funquizzes.uk  History Games:	Browse through the 'How it's Made' Youtube Channel. https://www.youtube.com/channel/UCWBkudOTaV bvkCBcOpyZFMA/videos  Listen to this thought provoking story
us/creative-activities-at-home/ https://www.tate.org.uk/kids/make  Lots of quizzes www.funquizzes.uk	Browse through the 'How it's Made' Youtube Channel. https://www.youtube.com/channel/UCWBkudOTaV bvkCBcOpyZFMA/videos  Listen to this thought provoking story

# Year 7 Week 9 1 June 2020

ONLINE	https://www.bbc.co.uk/bitesize/dailylessons		
LESSONS	https://www.thenational.academy/online-classroom/subjects/#subjects		
Science	Lesson Title – Space		
	Complete the bbc bitesize lesson learning about the earth, seasons and planets.		
	Watch each video and make notes as you watch them.		
	https://www.bbc.co.uk/bitesize/guides/z8wx6sg/revision/5		
	Consolidation;		
	Once you have done this, have a go at the test on the information		
	https://www.bbc.co.uk/bitesize/guides/z8wx6sg/test		
	And complete "The Seasons Graph Task" (link below)		
	https://drive.google.com/file/d/17qmQkR7iRWrHouVrmTw2Q_Jtt8A_7RB_/view?u		
	sp=sharing		
	If you have the time and the resources why not research the solar system further		
	and make a model showing the planets orbiting around our sun?		
	https://spaceplace.nasa.gov/solar-system-explorer/en/		
Maths	Students have been set specific lessons to complete based on the topics they would		
	have been covering in the academy. Students should log in to mymaths.co.uk using		
	the Academy login details;		
	, , ,		
	Academy Login: madeleyacademy		
	Academy password: heptagon		
	Academy password. Reptagon		
	Students will then use their nersenal legin details, which they have all been given		
	Students will then use their personal login details, which they have all been given,		
	to access the work they have been set each week. Staff can monitor their progress		
	on this. Any issues with personal login details please contact Miss Kelly (Head of		
	Mathematics) Email;		
	nkelly@madeleyacademy.com		
English	Complete the BBC Bitesize daily lesson about <b>how to write a short speech</b> . Watch		
	the clip, make notes on the information and complete 3 activities.		
	https://www.bbc.co.uk/bitesize/articles/zb9kkmn		
	Write a speech about the following topic:		
	What are the pros and cons of social media and technology during the current		
	lockdown situation.		
	Present your speech to member of your family if possible		
Geography	Use GCSE bitesize: https://www.bbc.co.uk/bitesize/guides/ztpkqty/revision		
GCGB. GP.17	Explain, with diagrams, how the following <b>river landforms</b> form:		
	V-shape Valley (extra)		
	Waterfall		
	Meander and Oxbow lake		
	Floodplain and Estuary.		
History	https://drive.google.com/open?id=1jbgqXVtNSJLWoTY1lS8e_4TTKgjol54t		
	This week's tasks are on <b>Elizabeth I</b> . You will have to download (click the arrow that		
	points down in the top right) or save the document to your computer to complete		
	it.		
French	Please follow the link below and complete the activities in the 'week 9' folder.		
	https://drive.google.com/open?id=1JfWQtm-L8zIp9oUNlqd-74oLluU2-I77		

DT	Look into the following methods of <b>joining metals together</b> ; welding and pop			
	riveting. Research the processes and explain how the processes work with			
	explanations and images. Also give examples of where it is used, backed up with			
	images.			
Music	Visit <a href="https://www.classicsforkids.com/games.html">https://www.classicsforkids.com/games.html</a> and play the rhythms game			
Perf Arts	A Career in Performing Arts 3			
	This week: The Role of a Musician			
	Read the information. <a href="https://www.bbc.co.uk/bitesize/articles/zdcj382">https://www.bbc.co.uk/bitesize/articles/zdcj382</a>			
	Can you find the musicians name, age and job title; the three key activities she do			
	in her job role; the age she was when she started to play piano; what experience			
	has helped her to become a musician; the top tips she has for becoming a musician?			
	Now create a poster or fact file to help younger students understand more about			
	the role of a professional musician. Include at least three key facts.			
PE	Youtube PE with Joe Wicks			
	T-Shirt handstand challenge <a href="https://www.youtube.com/watch?v=xszkiKrAxgY">https://www.youtube.com/watch?v=xszkiKrAxgY</a>			
Art	Using this example of his work, or look at Friedensreich Hundertwassrer's paintings that include portraits, as a starting point to influence your own ideas, have a go at drawing a self portrait in this style. You might want to draw your whole face, or just part of it. Experiment with line, pattern and colour.			
Enterprise	Use the online textbook – you can download it to your computer (see top right) but			
	don't print it. Paste the link into the search bar.			
	https://bep.education/wp-content/uploads/2018/03/Your-Money-Matters.pdf			
	<b>Budgeting:</b> read and make notes in your exercise book about pages 43 to 45.			
ICT	Complete the Activities on P44 and P45.			
ICT	Carry on working to achieve the <b>Inspiring Digital Enterprise Award</b> – Have you			
	achieved the Bronze Award yet? See if you can achieve the Silver.			
Hospitality	https://idea.org.uk/ (Work towards Bronze/Silver award)			
Hospitality & Catering	Under the same heading as week 8, 'Finding out ad exploring' complete activity 3.  Suggested additional activity: Select a simpler recipe under the 'Cooking' heading to			
& Catering	complete at home if it is safe and possible to get the ingredients.			
	complete at notife if it is safe and possible to get the ingredients.			

# Work from previous weeks



# YEAR 7 WORKING FROM HOME #2

### Fun things to try:

Virtual Tours & Webcams at Edinburgh	Virtual Disney Rollercoaster Rides
<b>Zoo</b> – they have Pandas!	https://www.youtube.com/channel/UCYyJUEtYv-
https://www.edinburghzoo.org.uk/webca	ZW7BgjhP3UbTg
ms/	
Virtual Tour of the Natural History	Get Cooking – 10 easy recipes
Museum	https://www.bbc.co.uk/food/collections/10_easy_r
https://www.nhm.ac.uk/visit/virtual-	ecipes for kids
museum.html	
"The Body Coach"	Computer Coding Challenges
https://www.youtube.com/channel/UCAx	Puzzles and coding challenges for all
W1XT0iEJo0TYlRfn6rYQ	https://www.tynker.com/hour-of-code/
Arts & Crafts Projects	Free Daily Story by David Walliams
https://www.creativebug.com/	https://www.worldofdavidwalliams.com/elevenses/
Mindset Crossword	Wordsearch (Activities)
Picture Puzzles	Wordsearch (Confidence)
Design Your Own Superhero	New: Sudoku (with Words!)

In school time, you should be aiming for at least 3 hours work each day.

BBC Bitesize is <u>broadcasting daily lessons</u> starting 20 April and these would be really useful to take part in. Daily lessons and podcasts for all ages on lots of subjects – tune in

**BBC Bitesize Daily programmes** will be available on any TV via the Red Button and online on any device on BBC iPlayer with teachers, experts and famous faces covering what each age group should be learning that day.

**Bitesize Daily Lessons** will offer a tailored learning experience for every age group. These will be available via the BBC Bitesize website and will deliver a newly created Maths and English lesson every day, as well as a lesson in another curriculum topic, for each year group. We hope this content will be a useful resource for teachers.

BBC Bitesize Daily Lesson Schedule available here:

https://www.bbc.co.uk/bitesize/articles/znbnscw?dm\_i=3YNL,14FJQ,2M6RHG,3Y9FW,1

The links below will enable you to complete work at home which is in line with what you would normally be studying. Each of the links in the tables contain a lot of resources including notes, tasks and quizzes. Students should work in their exercise books and stick in any relevant print outs. Any problems – just move on as there's lots to do here

# Year 7 Week 4 20 April 2020 see BBC Bitesize Daily Lessons

Coionas	Human Danvaduation		
Science	Human Reproduction		
	Read the information and produce a poster on human reproduction. Make sure		
	you know what a gamete is and how the placenta works. When completed have a		
	go at the quiz.		
	https://www.bbc.co.uk/bitesize/guides/z9fgr82/revision/1		
Maths	Students have been set specific lessons to complete based on the topics they		
	would have been covering in the academy. Students should log in to		
	https://www.mymaths.co.uk/ using the Academy login details;		
	Academy Login: madeleyacademy		
	Academy password: heptagon		
	Students will then use their personal login details, which they have all been given,		
	to access the work they have been set each week.		
	Any issues with personal login details places contact Miss Kelly (Head of		
	Any issues with personal login details please contact Miss Kelly (Head of Mathematics) Email;		
	nkelly@madeleyacademy.com		
English	Read and make notes on how to investigate Non-Fiction Language.		
LIIGIISII	https://www.bbc.co.uk/bitesize/topics/zfwpd6f/articles/z4d4xyc		
	Read the article and make notes about what the writer's opinion is about		
	technology.		
	https://www.teenink.com/hot_topics/all/article/179849/Technology-is-a-Good-		
	Thing		
	Write down what you learn in the article.		
	Answer the question using evidence from the text to support or disprove your		
	ideas:		
	Technology is a good thing for our society. Do you agree or disagree?		
Geography	Telford is now 50. From its humble beginnings as a few small market towns and		
villages of Madeley, Wellington & Dawley, to the large town that is Telford.  Research how Telford has grown over this half century from the original tow			
	How do you expect the town to grow? Where is the next area of land that you		
	expect to be built on? Is it likely to be Green Belt land or land within the current		
	housing areas? What is the impact on Public Services like schools and leisure		
	centres. How could business benefit – give examples.		
	Extension: How could Telford become more sustainable?		
History	This week we ask you to create poster dedicated to one of the following great		
-	British people:		
	Freddie Mercury and legacy with gay rights, Princess Diana and her charity work,		
	John Lennon and his legacy with campaigning for peace		
	Annie Lennox and her work with feminist groups		
	Explain why (the chosen person) is/ will be remembered in British history?		
French	Year 7 – holidays https://quizlet.com/ehaig10/folders/year-7-madeley/sets		
TICHCH	Follow the link above to find the document "y7 week 4-5-6 Holidays". This		
	document includes the work for the next three weeks.		
	https://drive.google.com/drive/folders/1JfWQtm-L8zIp9oUNlqd-74oLluU2-177		
DT	All About Wood ( a 3 week project)		
וט	All About 14000 ( a 3 week project)		

Produce a booklet / poster about wood	
1 Drocont vous work on 1 or 1 cides at A7 or in an A4 Dooklet. This must be	
Present your work on 1 or 2 sides of A3 or in an A4 Booklet. This must be colourful.	
Have a mix of text, images and drawings	
Write up your research in your own words	
Include a Bibliography / Web list.	
Tips:	
The difference between hard woods, softwoods and manufactured	
boards. Give examples of what they are used for.	
<ul> <li>Different types of trees in the UK. Give images, information and uses of each type.</li> </ul>	f
<ul> <li>How a tree is cut down and prepared for use to make things – seasoning saw mills etc.</li> </ul>	ıg,
<ul> <li>Environmental issues related to deforestation and planting – where do exotic woods come from and what happens to the forests?</li> </ul>	
What makes wood a popular material for making things?	
<ul> <li>From an acorn to a table! – The life of a tree from seed to being cut do and made into a piece of furniture.</li> </ul>	wn
How a piece of wooden furniture is made.	
Laminating wood.	
Wood turning on a lathe.	
What diseases affect trees?	
<ul> <li>Something you have made from wood. You could bring photos of this research about the woods you used to make it.</li> </ul>	ınd
<ul> <li>Different types of wood in your home. Try to identify as many as possi         Photograph these.     </li> </ul>	ole.
<ul> <li>You may know someone who works with wood. Perhaps spend some t with them and interview them</li> </ul>	me
Music Follow this link to <a href="https://learningmusic.ableton.com/">https://learningmusic.ableton.com/</a> for a fun task with mak	ng
music.	

# Year 7 Week 5 27 April 2020 see BBC Bitesize Daily Lessons

Science	The Periodic Table Read the information and produce a leaflet on the periodic table. Make you know the differences between metals and non-metals. Have a go at the quiz when finished  https://www.bbc.co.uk/bitesize/guides/z84wjxs/revision/1
Maths	Students have been set specific lessons to complete based on the topics they would have been covering in the academy. Students should log in to <a href="https://www.mymaths.co.uk/">https://www.mymaths.co.uk/</a> using the Academy login details;
	Academy Login: madeleyacademy Academy password: heptagon
	Students will then use their personal login details, which they have all been given, to access the work they have been set each week.

	T
	Any issues with personal login details please contact Miss Kelly (Head of
	Mathematics) Email;
	nkelly@madeleyacademy.com
English	Read and make notes on how to investigate Non-Fiction Structure.
	https://www.bbc.co.uk/bitesize/topics/zfwpd6f/articles/zjmjscw
	Read the article and make notes about what the writer's opinion is about social
	media.
	https://www.makeuseof.com/tag/positive-impact-social-networking-sites-society-
	opinion/
	Write down what you learn in the article.
	Answer the question using evidence from the text to support or disprove your
	ideas:
	Social media is a good thing for teenagers. Do you agree or disagree?
Geography	In 50 years' time, it's predicted that the earth's climate will be extremely warm.
	Places such as the Sahara desert will get even bigger and the Tropical Rainforest
	will become a Savannah with Lions and Tigers
	Create a sustainable building in which future generations can live in in 50 years'
	time. Think about:
	How is the electricity generated for the building?
	What if sea levels rise?
	How do we grow plants and keep them watered?
	Can we reduce famine by producing food?
	Does colour have an impact on the building?
History	History is being written daily and a considerable number of key events will occur
	within the next 50 years.
	Create a timeline of events that you think will occur over the next 50 years.
	Research into the key events from the last 50 years, how do you think the next 50
	years will be different?
	Things to consider: Politics, Monarchy, Conflict, Scientific advances, Space Travel
French	Year 7 – holidays <a href="https://quizlet.com/ehaig10/folders/year-7-madeley/sets">https://quizlet.com/ehaig10/folders/year-7-madeley/sets</a>
	Follow the link above to find the document "y7 week 4-5-6 Holidays". This
	document includes the work for the next three weeks.
	https://drive.google.com/drive/folders/1JfWQtm-L8zIp9oUNlqd-74oLluU2-I77
DT	All About Wood ( a 3 week project)
	Produce a booklet / poster about wood
	Present your work on 1 or 2 sides of A3 or in an A4 Booklet. This must be
	colourful.
	Have a mix of text, images and drawings
	Write up your research in your own words
	Include a Bibliography / Web list.
	(more guide available in week 4 if you need to look back)
Music	Follow this link to <a href="https://learningmusic.ableton.com/">https://learningmusic.ableton.com/</a> for a fun task with making
	music.

# Year 7 Week 6 4 May 2020 see BBC Bitesize Daily Lessons

Science	Forces
Science	
	Read the information and produce a poster on the main information about forces.  Make sure you know the difference between balanced and unbalanced forces and
	you can draw force diagrams. When completed have a go at the quiz.
	https://bbc.co.uk/bitesize/guides/zttfyrd/revision/1
	nttps://www.co.uk/witesize/guides/zttryrd/revision/1
Maths	Students have been set specific lessons to complete based on the topics they
	would have been covering in the academy. Students should log in to
	https://www.mymaths.co.uk/ using the Academy login details;
	Academy Login: madeleyacademy
	Academy password: heptagon
	Students will then use their personal login details, which they have all been given,
	to access the work they have been set each week.
	Any issues with personal login details please contact Miss Kelly (Head of
	Mathematics) Email;
	nkelly@madeleyacademy.com
English	Read the article and make notes about what the writer's opinion is about this
6	modern invention.
	https://www.smithsonianmag.com/innovation/hoverboard-fantasy-comes-true-
	back-to-the-future-180954960/
	Read and make notes on how to write persuasively.
	https://www.bbc.co.uk/bitesize/guides/zyydjxs/revision/1
	Create your own modern day invention and write a persuasive speech to
	advertise your product.
Geography	Geographical explorers have made a vital impact upon our understanding on
deography	many key areas
	Create a presentation based on the life and achievements of a geographical
	explorer.
	You can research and present your findings in any format that you wish e.g.:
	Poster, storyboard, video clip, audio clip or extended piece of writing – be
	creative!
	creative! Examples are:
	Examples are:
	Examples are: Roald Amundsen
	Examples are: Roald Amundsen Neil Armstrong
	Examples are: Roald Amundsen Neil Armstrong Ann Bancroft
History	Examples are: Roald Amundsen Neil Armstrong Ann Bancroft Daniel Boone Christopher Columbus This week we will be looking at Memorials-
History	Examples are: Roald Amundsen Neil Armstrong Ann Bancroft Daniel Boone Christopher Columbus  This week we will be looking at Memorials- Explaining why they have created the particular memorial.
History	Examples are: Roald Amundsen Neil Armstrong Ann Bancroft Daniel Boone Christopher Columbus This week we will be looking at Memorials- Explaining why they have created the particular memorial. Explaining where they would place the memorial and why.
History	Examples are: Roald Amundsen Neil Armstrong Ann Bancroft Daniel Boone Christopher Columbus  This week we will be looking at Memorials- Explaining why they have created the particular memorial. Explaining where they would place the memorial and why. Create a memorial for Emperor Nero:
History	Examples are: Roald Amundsen Neil Armstrong Ann Bancroft Daniel Boone Christopher Columbus  This week we will be looking at Memorials- Explaining why they have created the particular memorial. Explaining where they would place the memorial and why. Create a memorial for Emperor Nero: This could be a model, a newspaper article, a video clip or a poster. You could
History	Examples are: Roald Amundsen Neil Armstrong Ann Bancroft Daniel Boone Christopher Columbus  This week we will be looking at Memorials- Explaining why they have created the particular memorial. Explaining where they would place the memorial and why. Create a memorial for Emperor Nero: This could be a model, a newspaper article, a video clip or a poster. You could even write a poem or a letter – the format is up to you but remember, you are
History	Examples are: Roald Amundsen Neil Armstrong Ann Bancroft Daniel Boone Christopher Columbus  This week we will be looking at Memorials- Explaining why they have created the particular memorial. Explaining where they would place the memorial and why. Create a memorial for Emperor Nero: This could be a model, a newspaper article, a video clip or a poster. You could

	Follow the link above to find the document "y7 week 4-5-6 Holidays". This document includes the work for the next three weeks.
	https://drive.google.com/drive/folders/1JfWQtm-L8zIp9oUNlqd-74oLluU2-177
DT	All About Wood ( a 3 week project)
	Produce a booklet / poster about wood
	Present your work on 1 or 2 sides of A3 or in an A4 Booklet. This must be
	colourful.
	Have a mix of text, images and drawings
	Write up your research in your own words
	Include a Bibliography / Web list.
	(more guidance available in week 4 if you need to look back)
Music	Follow this link to <a href="https://learningmusic.ableton.com/">https://learningmusic.ableton.com/</a> for a fun task with making
	music.